# SOCIAL MEDIA ENGAGEMENT NATIONAL RANKINGS 2023







# 1. Foreword

# WELCOME TO THE SECOND ANNUAL SOCIAL MEDIA ENGAGEMENT RANKINGS FOR THE PARKS AND RECREATION INDUSTRY WITH MORE METRICS... AND EVEN MORE AGENCIES!

02 Social Media Engagement Rankings

Grab your virtual binoculars and get ready to discover the best and brightest in digital storytelling

We are in an era where digital connectivity intertwines seamlessly with outdoor experiences, where swing sets square off against splash pads and picnic tables battle it out for the title of "Most Instagrammable."

It's the ultimate showdown where hashtags reign supreme, and emojis are the language of choice. Where the park benches that have seen it all to the squirrels who photobomb every selfie attempt, where humans chat with GPT to create images and even the ducks have a Twitter...oops, an X account.

Our binoculars are focused on likes, shares, and comments as the breadcrumbs leading us to the holy grail of engagement. Forget about finding treasures, we're here to decode why people double-tap on a picture of a particularly photogenic squirrel.

So, grab your virtual binoculars and get ready to discover the best and brightest in digital storytelling through this social media safari across the country!



# **1.1 WHAT'S NEW?**

Our inaugural edition of these rankings included the Top 100 cities nationwide and listed the ones that had dedicated social media accounts. If you missed the inaugural edition, click here.

This time, we have significantly expanded the rankings to include all cities which have a population greater than 100,000 residents and dedicated social media accounts for parks and recreation departments.

# UPDATED RANKINGS INCLUDE ALL CITIES WITH 100,000+ POPULATION



# **1.2 WHY US?**

Because we have a genuine commitment to parks and recreation and prioritize innovative strategies to enhance the well-being of our communities while focusing on NEXT practices!

# 1.4 **ACKNOWLEDGEMENTS**



Big applause to our dream team of Next Practitioners-Lacy, Nirmaan, and Rumnik—who dove headfirst into the deep end of the digital pool to make this magic happen!

And then we have Jason, our resident pixie dust sprinkler, who waved his magic wand to whip up the perfect model.

Today, when social media sometimes feels like a black hole of negativity, parks and recreation agencies are the ray of light. They're like the Swiss army knives of unity, bringing people together faster than you can say "free pizza."

So, folks, let's harness the power of parks and recreation to build bridges, not just swing sets. Because at the end of the day, stories matter, parks matter, and let's face it, people matter even moreespecially when we're enjoying a good old game of tag in the great outdoors...or taking a selfie with a squirrel!

Neelay Bhatt

Founder & CEO Next Practice Partners

# INTRODUCTION



In an age where attention spans are shorter than a goldfish's memory, social media isn't just an option—it's a lifeline for parks and recreation agencies! Meta (formerly Facebook), YouTube, Instagram, X (Twitter), TikTok... these platforms aren't just tools; they're megaphones for shouting your park's praises to the world!

But social media isn't just about shouting into the void; it's about crafting compelling narratives that grip your audience with engaging stories, heartwarming successes, and community involvement.

It's not just about informing; it's about captivating, involving, anddare we say it, changing lives, one tweet, post, or reel at a time. Because in a world where likes and shares are the new currency, your agency's story isn't just important; it's essential for survival in the digital jungle!

M NEXT PRACTICE PARTNERS



# **2.1 REASONS TO ACT**

# #1



### **Enhance Community** Engagement

Regular use of social media allows parks and recreation agencies to actively engage with the community. Through timely updates, event promotions, and interactive content, agencies can foster a sense of connection, encourage participation, and gather valuable feedback from residents.

# #2



## Increase Visibility and **Awareness**

Social media provides a platform for parks and recreation agencies to showcase their programs, facilities, and community initiatives. Regular posting helps maintain a visible online presence, reaching a broader audience and raising awareness about the diverse recreational opportunities available, attracting more participants.



# #3

### **Effective Communication**

Social media offers a quick and direct channel for disseminating valuable information. Regular updates enable parks and recreation agencies to efficiently communicate schedule changes, weather-related updates, and other relevant announcements, ensuring that residents stay well-informed and engaged with the agency's offerings.

# GOALS

# 

THE SOCIAL MEDIA ENGAGEMENT **RANKINGS HIGHLIGHT HOW WELL AGENCIES TELL THEIR STORY THROUGH SOCIAL MEDIA.** 

M NEXT PRACTICE PARTNERS



www.BeNextPractice.com 07



# **3.2 TESTIMONIALS**

"You changed the game with this report" Dr. Tiffany Johnson Deputy Director of Aging and Disability Services City of Seattle



"By understanding the impact of our social media outreach, our team was better able to develop and implement increased efforts to reach a wider audience in our social marketing.

Being ranked in the top 100 was a motivator. We immediately wanted to be in the top 50 which motivated us to increase our efforts and pay attention to where our marketing lacked."

#### Lydie Gutfeld

Director of Parks, Recreation and Community Services City of San Bernardino

# **4. RANKINGS**







www.BeNextPractice.com 09

# **CITIES**

# NOTE

The following rankings are for all U.S. cities with a population over 100,000 residents that have a parks & recreation agency. Cities were determined by Population per Census Estimates (released in 2023) and include Facebook, Instagram, (X) Twitter, and YouTube.

Tik Tik Tok was not included in the overall rankings since the ability to use it may be restricted in certain states or municipal agencies. A standalone ranking for TikTok is included.

Multiple Agencies: Cincinnati has two separate agencies for parks and recreation, Cincinnati Parks, and Cincinnati Recreation Commission while New Orleans has the New Orleans Department of Parks and Parkways and NORD (New Orleans Recreation Development Commission). Both agencies are counted separately. MetroParks are included when the City does not have its own parks and recreation department (Cleveland is hiring to start its own Department, and Nashville). Non-Contiguous City-County

System: Charlotte and Honolulu are included in the County Rankings through Mecklenburg County and Honolulu County respectively since their County is larger than the City population unlike Denver or Indianapolis where the City and County serve the same population. Arlington, VA is not a City, but a County hence is not included in this list. Baton Rouge, Buffalo, Fayetteville, Kansas City (KS), Springfield (MO), Topeka, and Tuscaloosa do not have dedicated city operated parks and recreation agencies, instead, they fall under their respective counties.

No Dedicated Parks and Recreation Accounts: we could not find dedicated social media accounts for the following cities' parks, recreation or community service departments. These agencies' offerings are promoted directly via the City's social media accounts



#### AGENCY

City of Peoria Parks & Recreation City of Berkeley Parks & Recreation City of Carlsbad Parks & Recreation City of Chico Parks Department City of Clovis Parks City of EL Cajon Parks and Recreation City of El Monte Parks & Recreation Escondido Community Services and Communications Fontana Community Services Department City of Huntington Beach Parks and Recreation City of Inglewood Parks, Recreation, Community Services Irvine Parks and Recreation Lancaster PARCS Menifee Community Services City of Moreno Valley Parks & Community Services Salinas CA Recreation and Parks Santa Clarita Recreation and Community Services Simi Valley Parks and Recreation Victorville Community Services West Covina Public Services Department City of Centennial Parks & Recreation Districts City of Bridgeport Parks & Recreation City of Hartford Parks & Recreation Waterbury Bureau of Recreation City of Hollywood Department of Parks, Recreation & Cultural Arts Pembroke Pines Recreation & Cultural Arts Savannah Recreation & Leisure Services Aurora Parks & Recreation Lafayette Parks, Art, Recreation & Culture Brockton Parks & Recreation





<u>====</u>	
AGENCY	STATE
Cambridge Parks & Open Spaces	Massachusetts
Lynn Parks & Recreation Department	Massachusetts
Springfield Parks & Recreation	Massachusetts
Worcester Parks & Recreation	Massachusetts
Department of Parks, Recreation and Forestry	Missouri
Las Vegas Parks, Recreation, & Cultural Affairs	Nevada
North Las Vegas Parks and Rec. Division	Nevada
Reno Parks and Recreation	Nevada
City of Sparks Parks & Recreation	Nevada
Jersey City Department of Recreation & Youth Development	New Jersey
Yonkers Parks, Recreation & Conservation	New York
Cary Parks, Recreation & Cultural Resources	North Carolina
Concord Parks & Recreation	North Carolina
City of Dayton Department of Recreation	Ohio
Toledo Parks and Youth Services	Ohio
City of Gresham Parks & Recreation	Oregon
City of Salem Parks	Oregon
Charleston Parks Department	South Carolina
City of College Station Parks & Recreation	Texas
City of Edinburg Parks & Recreation	Texas
Killeen Parks & Recreation	Texas
Midland Parks & Recreation	Texas
Odessa Parks & Recreation	Texas
Salt Lake City Parks	Utah
West Jordan Parks Department	Utah
City of Spokane Valley Parks & Recreation	Washington

Based on these criteria, the total count for agencies included in the Overall City Rankings is 267.

# **OVERALL CITY RANKINGS**

1	Cleveland Metroparks, OH
2	Chattanooga Parks & Outdoors, TN
3	Cincinnati Parks, OH
4	Boise Parks & Recreation, ID
5	Hillsboro Parks & Recreation, OR
6	Detroit Parks & Recreation, MI
7	Temecula Community Services, CA
8	Roseville Parks, Recreation & Librar
9	Round Rock Parks & Recreation, TX
10	New Braunfels Parks & Recreation,
11	Grand Rapids Parks & Recreation, N
12	Spokane Parks & Recreation, WA
13	High Point Parks & Recreation, NC
14	Tyler Parks and Recreation, TX
15	Rialto Parks, Recreation & Commur
16	Brownsville Parks & Recreation, TX
17	Goodyear Parks & Recreation, AZ
18	Pomona Community Services, CA
19	Jurupa Area Recreation & Park Dist
20	McAllen Parks & Recreation, TX
21	Santa Maria Recreation & Parks, CA
22	Minneapolis Park and Recreation B
23	Lee's Summit Parks & Recreation, N
24	Fort Lauderdale Parks & Recreation
25	Pompano Beach Parks & Recreation
26	Pueblo Parks & Recreation, CO
27	Pittsburgh Citiparks, PA
28	Oxnard Recreation & Community S
29	Peoria Park District, IL
30	Waco Parks & Recreation, TX









Note: The total agency count in the Overall City Rankings is 267. This table shows the top 100 agencies. For the complete list, see the Overall Cities Appendix

ries, CA

Х

, TX

MI

#### unity Services, CA

strict, CA

A

Board, MN

MO

n, FL

on, FL

Services, CA

31	Fishers Parks & Recreation, IN
32	Syracuse Parks & Recreation, NY
33	Lexington Parks & Recreation, KY
34	Hesperia Recreation & Park District, CA
35	Everett Parks & Community Services, WA
36	Thousand Oaks - Conejo Recreation & Park District, CA
37	Bend Park & Recreation District, OR
38	Vacaville Parks & Recreation, CA
39	Elk Grove - Cosumnes Community Services District, CA
40	Mobile Parks & Recreation, AL
41	Milwaukee Recreation, WI
42	Pasadena Parks & Recreation, TX
43	San Bernardino Parks, Recreation & Community Services, CA
44	Carmel Clay Parks & Recreation, IN
45	Santa Ana Parks & Recreation, IN
46	Denton Parks & Recreation, TX
47	Riverside Parks, Recreation & Community Services CA
48	Seattle Parks & Recreation, WA
49	Boulder Parks & Recreation, CO
50	San Francisco Recreation & Parks, CA
51	Fullerton Parks & Recreation, CA
52	Overland Park Parks & Recreation, KS
53	Pearland Parks & Recreation, TX
54	Lakeland Parks, Recreation, & Cultural Arts, FL
55	St. Paul Parks & Recreation, MN
56	Allen Parks & Recreation, TX
57	Greensboro Parks & Recreation, NC
58	Scottsdale Parks & Recreation, AZ
59	Oceanside Parks & Recreation, CA
60	Fargo Park District, ND
61	Boston Parks & Recreation, MA
62	Grand Prairie Parks, Arts & Recreation, TX
63	Sioux Falls Parks & Recreation, SD
64	Des Moines Parks & Recreation, IA
65	Rio Rancho Parks, Recreation & Community Services, NM

66	San Antonio Parks & Recreation, T
67	Springfield Park District, IL
68	Clarksville Parks & Recreation, TN
69	Frisco Parks & Recreation, TX
70	Warren Parks & Recreation, MI
71	Murfreesboro Parks & Recreation,
72	Winston-Salem Recreation & Park
73	Durham Parks & Recreation, NC
74	Surprise Parks & Recreation, AZ
75	Gilbert Parks & Recreation, AZ
76	South Bend Venues Parks & Arts,
77	Anchorage Parks & Recreation, Ak
78	Westminster Parks, Recreation &
79	Rockford Park District, IL
80	Arlington Parks & Recreation, TX
81	Shreveport Public Assembly & Red
82	Clearwater Parks & Recreation, FL
83	Kent Parks, Recreation & Commu
84	Washington DC Parks & Recreation
85	Eugene Parks & Open Space, OR
86	Raleigh Parks, Recreation & Cultur
87	North Charleston Parks & Recreat
88	Daly City Recreation, CA
89	Plano Parks & Recreation, TX
90	Modesto Parks, Recreation, & Nei
91	Greater Vallejo Recreation District
92	Sterling Heights Parks & Recreation
93	Santa Rosa Recreation & Parks, C/
94	New York City Parks & Recreation
95	Vancouver Parks, Recreation & Cu
96	Kansas City Parks & Recreation, M
97	Buckeye Parks & Recreation, AZ
98	Green Bay Parks, Recreation & Fo
99	St. Petersburg Parks & Recreation
100	Cedar Rapids Parks & Recreation,



X
TN
s, NC
N
ibrarias CO
ibraries, CO
reation, LA
ity Services, WA
n, DC
al Resources, NC
on, SC
hborhoods, CA
CA
n, MI
NY
tural Services, WA
0
estry, WI
FL
A

# FACEBOOK CITY RANKINGS



1	Chattanooga Parks & Outdoors, TN 🛛 🔮	<b>Note:</b> The total count for
2	Hillsboro Parks & Recreation, OR	agencies with
3	Cleveland Metroparks, OH	Facebook is 258. This table shows
4	Tyler Parks and Recreation, TX	the top 100
5	Round Rock Parks & Recreation, TX	agencies. For the complete list,
6	High Point Parks & Recreation, NC	see the <u>Facebook</u> Cities Appendix.
7	New Braunfels Parks & Recreation, TX	
8	Spokane Parks & Recreation, WA	
9	Detroit Parks & Recreation, MI	
10	Roseville Parks, Recreation & Libraries, CA	
11	Cincinnati Parks, OH	
12	Pueblo Parks & Recreation, CO	
13	Boise Parks & Recreation, ID	
14	Everett Parks & Community Services, WA	
15	Lee's Summit Parks & Recreation, MO	
16	Brownsville Parks & Recreation, TX	
17	Grand Rapids Parks & Recreation, MI	
18	Fort Lauderdale Parks & Recreation, FL	
19	Syracuse Parks & Recreation, NY	
20	Pompano Beach Parks & Recreation, FL	
21	Peoria Park District, IL	
22	Milwaukee Recreation, WI	
23	Goodyear Parks & Recreation, AZ	
24	Allen Parks & Recreation, TX	
25	Waco Parks & Recreation, WA	
26	Pearland Parks & Recreation, TX	
27	Overland Park Parks & Recreation, KS	
28	Mobile Parks & Recreation, AL	
29	Fargo Park District, ND	
30	St. Paul Parks & Recreation, MN	

31	Pittsburg
32	Bend Par
33	Surprise
34	Warren F
35	Greensbo
36	Denton F
37	Westmin
38	Pasadena
39	Lexingtor
40	Vacaville
41	Clearwat
42	Springfie
43	Lakeland
44	Sioux Fal
44 45	Sioux Fal McAllen
45	McAllen
45 46	McAllen Rio Ranc
45 46 47	McAllen Rio Ranc Boston P
45 46 47 48	McAllen Rio Ranc Boston P Grand Pr
45 46 47 48 49	McAllen Rio Ranc Boston P Grand Pr Cedar Ra
45 46 47 48 49 50	McAllen Rio Ranc Boston P Grand Pr Cedar Ra Shrevepc
45 46 47 48 49 50 51	McAllen Rio Ranc Boston P Grand Pr Cedar Ra Shrevepc North Ch
45 46 47 48 49 50 51 51	McAllen Rio Ranc Boston P Grand Pr Cedar Ra Shrevepc North Ch Des Moir

31	Pittsburgh Citiparks, PA
32	Bend Park & Recreation District, C
33	Surprise Parks & Recreation, AZ
34	Warren Parks & Recreation, MI
35	Greensboro Parks & Recreation, N
36	Denton Parks & Recreation, TX
37	Westminster Parks, Recreation &
38	Pasadena Parks & Recreation, TX
39	Lexington Parks & Recreation, KY
40	Vacaville Parks & Recreation, CA
41	Clearwater Parks & Recreation, FL
42	Springfield Park District, IL
43	Lakeland Parks, Recreation, & Cult
44	Sioux Falls Parks & Recreation, SD
45	McAllen Parks & Recreation, TX
46	Rio Rancho Parks, Recreation & C
47	Boston Parks & Recreation, MA
48	Grand Prairie Parks, Arts & Recrea
49	Cedar Rapids Parks & Recreation,
50	Shreveport Public Assembly & Red
51	North Charleston Parks & Recreat
52	Des Moines Parks & Recreation, I
53	McKinney Parks & Recreation, TX
54	South Bend Venues Parks & Arts,
55	Kent Parks, Recreation & Commu
56	Clarksville Parks & Recreation, TN
57	Santa Maria Recreation & Parks, C
58	Sterling Heights Parks & Recreation
59	Murfreesboro Parks & Recreation,
60	Fishers Parks & Recreation, IN
61	Jurupa Area Recreation & Park Dis
62	Oxnard Recreation & Community
63	Las Cruces Parks & Recreation, N
64	Laredo Parks & Recreation, TX
65	Rockford Park District, IL



DR
С
ibraries, CO
ural Arts, FL
,
ommunity Services, CA
tion, TX
IA
reation, LA
ion, SC
4
1
N
nity Services, WA
A
n, MI
TN
strict, CA
Services, CA
<u>М</u>

6	6 San Antonio Parks & Recreation, TX
6	7 Rochester Park & Recreation, MN
6	8 Thousand Oaks-Conejo Recreation & Park District, CA
6	9 Joliet Park District, IL
7	0 Akron Recreation & Parks, OH
7	1 Abilene Parks & Recreation, TX
7	2 Meridian Parks & Recreation, ID
7	3 Minneapolis Park and Recreation Board, MN
7	4 Omaha Parks, Recreation & Public Property, NE
7	5 Wilmington Parks & Recreation, DE
7	6 Hesperia Recreation & Park District, CA
7	7 Santa Rosa Recreation & Parks, CA
7	8 Green Bay Parks, Recreation & Forestry, WI
7	9 Winston-Salem Recreation & Parks, NC
8	0 Anchorage Parks & Recreation, AK
8	1 Wichita Park & Recreation, KS
8	2 Temecula Community Services, CA
8	3 Conroe Parks & Recreation, TX
8	4 Lansing Parks & Recreation, MI
8	5 Frisco Parks & Recreation, TX
8	6 Providence Parks, RI
8	7 St. Petersburg Parks & Recreation, FL
8	8 Hampton Parks, Recreation & Leisure Services, VA
8	9 Lubbock Parks & Recreation, TX
9	0 Memphis Parks, TN
9	1 Naperville Park District, IL
9	2 Nampa Parks & Recreation, ID
9	3 Durham Parks & Recreation, NC
9	4 Columbus Parks & Recreation, GA
9	5 Columbia Parks & Recreation, MO
9	6 Virginia Beach Parks & Recreation, VA
9	7 Louisville Parks & Recreation, KY
9	8 Quincy Recreation, MA
9	9 Colorado Springs Parks, Recreation & Cultural Services, CO
10	00 Seattle Parks & Recreation, WA


# > INSTAGRAM CITY RANKINGS

1	Cleveland Metroparks, OH
2	Cincinnati Parks, OH
3	Boise Parks & Recreation, ID
4	Temecula Community Services, CA
5	Detroit Parks & Recreation, MI
6	Chattanooga Parks & Outdoors, TN
7	Rialto Parks, Recreation & Community Services, CA
8	Pomona Community Services, CA
9	Hillsboro Parks & Recreation, OR
10	Roseville Parks, Recreation & Libraries, CA
11	Jurupa Area Recreation & Park District, CA
12	Grand Rapids Parks & Recreation, MI
13	McAllen Parks & Recreation, TX
14	Minneapolis Park and Recreation Board, MN
15	Santa Maria Recreation & Parks, CA
16	San Bernardino Parks, Recreation & Community Ser
17	Goodyear Parks & Recreation, AZ
18	New Braunfels Parks & Recreation, TX
19	Riverside Parks, Recreation & Community Services,
20	Fullerton Parks & Recreation, CA
21	Elk Grove-Cosumnes Community Services District,
22	Oxnard Recreation & Community Services, CA
23	Hesperia Recreation & Park District, CA
24	Santa Ana Parks & Recreation, CA
25	Round Rock Parks & Recreation, AR
26	Thousand Oaks-Conejo Recreation & Park District,
27	Fishers Parks & Recreation, IN
28	Boulder Parks & Recreation, CO
29	Carmel Clay Parks & Recreation, IN
30	Scottsdale Parks & Recreation, AZ









Note: The total count for agencies with Instagram is 212. This table shows the top 100 agencies. For the complete list, see the Instagram Cities Appendix.

& Community Services, CA

nmunity Services, CA

Services District, CA

n & Park District, CA

31	Brownsville Parks & Recreation, TX
31	,
33	Spokane Parks & Recreation, WA Oceanside Parks & Recreation, CA
33 34	San Francisco Recreation & Parks, CA
34 35	Downey Parks & Recreation, CA
36	Gilbert Parks & Recreation, AZ
37	Lexington Parks & Recreation, KY
38	Vancouver Parks, Recreation & Cultural Services, WA
39	Raleigh Parks, Recreation & Cultural Resources, NC
40	Seattle Parks & Recreation, WA
41	Vacaville Parks & Recreation, CA
42	Daly City Recreation, CA
43	New York City Parks & Recreation, NY
44	Arlington Parks & Recreation, TX
45	Washington DC Parks & Recreation, DC
46	Bend Park & Recreation District, OR
47	Eugene Parks & Open Space, OR
48	Greater Vallejo Recreation District, CA
49	Chula Vista Parks & Recreation, CA
50	San Mateo Parks & Recreation, CA
51	Orange Community Services, CA
52	Waco Parks & Recreation, TX
53	Hialeah Parks & Recreation, FL
54	Frisco Parks & Recreation, TX
55	Plano Parks & Recreation, TX
56	Pasadena Parks & Recreation, TX
57	Santa Clara Parks & Recreation, CA
58	Pompano Beach Parks & Recreation, FL
59	Madison Parks, WI
60	Pittsburgh Citiparks, PA
61	Winston-Salem Recreation & Parks, NC
62	Buckeye Parks & Recreation, AZ
63	Mobile Parks & Recreation, AL
64	High Point Parks & Recreation, NC
65	Lakeland Parks, Recreation, and Cultural Arts, FL

66	Modesto Parks, Recreation & Neig
67	Durham Parks & Recreation, NC
68	San Antonio Parks & Recreation, T
69	Anchorage Parks & Recreation, AK
70	Burbank Parks & Recreation, CA
71	Kansas City Parks & Recreation, M
72	Fort Lauderdale Parks & Recreation
73	New Orleans Recreation Developm
74	Lee's Summit Parks & Recreation, N
75	Antioch Recreation Department, K
76	Fresno PARCS, CA
77	Mesa Parks, Recreation & Commu
78	Charleston Recreation, SC
79	Denton Parks & Recreation, TX
80	Aurora Parks, Recreation & Open S
81	Grand Prairie Parks, Arts & Recreat
82	Clarksville Parks & Recreation, TN
83	Portland Parks & Recreation, OR
84	Austin Parks & Recreation, TX
85	Rio Rancho Parks, Recreation & Co
86	Indy Parks & Recreation, IN
87	Des Moines Parks & Recreation, IA
88	Santa Rosa Recreation & Parks, CA
89	Murfreesboro Parks & Recreation,
90	Sioux Falls Parks & Recreation, SD
91	Greeley Culture, Parks & Recreatio
92	Colorado Springs Parks, Recreatior
93	Peoria Park District, IL
94	Fremont Parks & Recreation, CA
95	Tampa Parks & Recreation, FL
96	Rockford Park District, IL
97	Glendale Community Services & P
98	Baltimore Recreation & Parks, MD
99	Tempe Parks & Recreation, AZ
100	Boston Parks & Recreation, MA

20 Social Media Engagement Rankings



ghborhoods, CA
X
10
n, FL
ment Commission, LA
MO
Ś
nity Facilities, AZ
Space, CO
tion, TX
ommunity Services, NM
4
4
TN
1
on, CO
n & Cultural Services, CO
Parks, CA

# X (TWITTER) CITY RANKINGS



1	Cleveland Metroparks, OH
	Pittsburgh Citiparks, PA
3	Washington DC Parks & Recreation, DC
4	Seattle Parks & Recreation, WA
5	Cincinnati Parks, OH
6	San Francisco Recreation & Parks, CA
7	New York City Parks & Recreation, NY
8	Boston Parks & Recreation, MA
9	Durham Parks & Recreation, NC
10	Spokane Parks & Recreation, WA
11	Raleigh Parks, Recreation & Cultural Resources, NC
	St. Paul Parks & Recreation, MN
13	Atlanta Parks & Recreation, GA
14	Ann Arbor Parks & Recreation, MI
15	Richmond Parks, Recreation & Community Services, VA
16	Des Moines Parks & Recreation, IA
17	Portland Parks & Recreation, OR
18	Lansing Parks & Recreation, MI
19	San Antonio Parks & Recreation, TX
20	Philadelphia Parks & Recreation, PA
21	Austin Parks & Recreation, TX
22	Boise Parks & Recreation, ID
23	Louisville Parks & Recreation, KY
24	Tampa Parks & Recreation, FL
25	Miami Parks & Recreation, FL
26	St. Petersburg Parks & Recreation, FL
27	Bend Park & Recreation District, OR
28	Kansas City Parks & Recreation, MO
29	Phoenix Parks & Recreation, AZ
30	Madison Parks, WI

Note: The otal count for gencies with X Twitter) is 143. This table shows he top 100 gencies. For he complete list, ee the <u>X (Twitter)</u> Cities Appendix.

31	Indy Parks & Recreation, IN
32	Lexington Parks & Recreation, KY
33	Omaha Parks, Recreation & Public
34	Rockford Park District, IL
35	Tucson Parks & Recreation, AZ
36	Lincoln Parks & Recreation, NE
37	Columbus Recreation & Parks, OH
38	Santa Ana Parks & Recreation, CA
39	Chicago Park District, IL
40	Peoria Park District, IL
41	Fort Collins Recreation & Open Sp
42	Frisco Parks & Recreation, TX
43	Baltimore Recreation & Parks, MD
44	Memphis Parks, TN
45	Fort Wayne Parks & Recreation, IN
46	Plano Parks & Recreation, TX
47	Dallas Parks & Recreation Departr
48	New Orleans Recreation Develop
49	Jacksonville Parks, Recreation & C
50	Minneapolis Park and Recreation
51	Knoxville Parks & Recreation, TN
52	Fort Lauderdale Parks & Recreatic
53	Denton Parks & Recreation, TX
54	Carmel Clay Parks & Recreation, II
55	Jurupa Area Recreation & Park Dis
56	Carrollton Parks & Recreation, TX
57	Houston Parks & Recreation, TX
58	Round Rock Parks & Recreation, T
59	Green Bay Parks, Recreation & Fo
60	Orlando Families, Parks & Recreat
61	Grand Prairie Parks, Arts & Recrea
62	Arlington Parks & Recreation, TX
63	Brownsville Parks & Recreation, T
64	Denver Parks & Recreation, CO
65	San José Parks, Recreation & Neig

	_
Property, NE	
ace, CO	
1	
١	
nent, TX	
ment Commission, LA	
ommunity Services, FL	
Board, MN	
n, FL	
N	
strict, CA	
Х	
restry, WI	
on, FL	
tion, TX	
1	

San José Parks, Recreation & Neighborhood Services, CA

66	Boulder Parks & Recreation, CO
67	Greater Vallejo Recreation District, CA
68	Chattanooga Parks & Outdoors, TN
69	Elk Grove-Cosumnes Community Services District, CA
70	Cape Coral Parks & Recreation, FL
71	Long Beach Parks, Recreation & Marine, CA
72	Roseville Parks, Recreation & Libraries, CA
73	Wichita Park & Recreation, KS
74	Columbia Parks & Recreation, SC
75	Anchorage Parks & Recreation, AK
76	Virginia Beach Parks & Recreation, VA
77	Nashville Metro Parks, TN
78	Bellevue Parks & Community Services, WA
79	Albuquerque Parks & Recreation, NM
80	McAllen Parks & Recreation, TX
81	Mesa Parks & Recreation, AZ
82	Greensboro Parks & Recreation, NC
83	Oxnard Recreation & Community Services, CA
84	Los Angeles Recreation & Parks, CA
85	Billings Parks & Recreation, MT
86	Colorado Springs Parks, Recreation & Cultural Services, CO
87	Cincinnati Recreation Commission, OH
88	Naperville Park District, IL
89	Oklahoma City Parks & Recreation, OK
90	Lewisville Parks & Recreation, TX
91	Detroit Parks & Recreation, MI
92	Greeley Culture, Parks & Recreation, CO
93	Manchester Parks & Recreation, NH
94	Rochester Recreation & Human Services, NY
95	Clarksville Parks & Recreation, TN
96	Abilene Parks & Recreation, TX
97	Joliet Park District, IL
98	Riverside Parks, Recreation & Community Services, CA
99	Akron Recreation & Parks, OH
100	Augusta Parks & Recreation, GA

# **YOUTUBE CITY RANKINGS**

1	Fargo Parks, ND
2	Tucson Parks & Recreation, AZ
3	Austin Parks & Recreation, TX
4	Washington DC Parks & Recreation,
5	Columbus Recreation and Parks, OH
5	Daly City Recreation, CA
7	Cincinnati Parks, OH
3	Dearborn Parks & Recreation, MI
7	Cleveland Metroparks, OH
0	Naperville Park District, IL
1	Elgin Parks & Recreation, IL
2	Thousand Oaks-Conejo Recreation &
3	Durham Parks & Recreation, NC
4	Fishers Parks & Recreation, IN
5	Columbus Parks & Recreation, GA
6	Philadelphia Parks & Recreation, PA
7	Chandler Parks & Recreation, AZ
8	Virginia Beach Parks & Recreation, V
9	Lee's Summit Parks & Recreation, M
0	Waco Parks & Recreation, TX
1	Billings Parks & Recreation, MT
2	San Antonio Parks & Recreation, TX
3	Los Angeles Recreation & Parks, CA
4	Indy Parks & Recreation, IN
5	Newport News Parks & Recreation,
6	Rockford Park District, IL
7	Des Moines Parks & Recreation, IA
8	Carmel Clay Parks & Recreation, IN
9	Pasadena Parks, Recreation & Comm
0	Fullerton Parks & Recreation, CA







2 (3)

on, D.C.

DН

Note: The total count for agencies with YouTube is 116. This table shows the top 100 agencies. For the complete list, see the <u>YouTube Cities</u> Appendix.

n & Park District, CA

, VA MO

Х

n, VA

mmunity Services, CA

25 www.BeNextPractice.com

31	Elk Grove- Cosumnes Community Services District, CA
32	Denver Parks & Recreation, CO
33	Grand Prairie Parks, Arts & Recreation, TX
34	Miami Gardens Parks & Recreation, FL
35	Hillsboro Parks & Recreation, OR
36	Arlington Parks & Recreation, TX
37	Raleigh Parks, Recreation & Cultural Resources, NC
38	San Francisco Recreation & Parks, CA
39	Portland Parks & Recreation, OR
40	Chesapeake Parks, Recreation & Tourism, VA
41	Milwaukee Recreation, WI
42	Fort Lauderdale Parks & Recreation, FL
43	New Orleans Recreation Development Commission, LA
44	Bend Park & Recreation District, OR
45	Chicago Park District, IL
46	Minneapolis Park and Recreation Board, MN
47	Boulder Parks & Recreation, CO
48	Kansas City Parks & Recreation, MO
49	Thornton Parks, Recreation & Community Programs, CO
50	Peoria Park District, IL
51	South Bend Venues Parks & Arts, IN
52	Oxnard Recreation & Community Services, CA
53	Jacksonville Parks, Recreation & Community Services, FL
54	Clarksville Parks & Recreation, TN
55	New York City Parks & Recreation, NY
56	Spokane Parks & Recreation, WA
57	Fort Wayne Parks & Recreation, IN
58	Garland Parks, Recreation & Cultural Arts, TX
59	Knoxville Parks & Recreation, TN
60	Baltimore Recreation & Parks, MD
61	St. Petersburg Parks & Recreation, FL
62	Albany Parks & Recreation, NY
63	Santa Rosa Recreation & Parks, CA
64	Downey Parks & Recreation, CA
65	Sunnyvale Recreation & Community, CA

<ul> <li>Madison Parks, WI</li> <li>Dallas Parks &amp; Recreation Deparks</li> <li>Long Beach Parks, Recreation &amp; Beach Parks, Recreation, FL</li> <li>Miami Parks &amp; Recreation, FL</li> <li>Greater Vallejo Recreation Dist</li> <li>Lansing Parks &amp; Recreation, Mi</li> <li>Eugene Parks &amp; Open Space, C</li> <li>Chattanooga Parks &amp; Recreation, K</li> </ul>	x Ν ric DR 5, T
<ul> <li>Long Beach Parks, Recreation &amp;</li> <li>Miami Parks &amp; Recreation, FL</li> <li>Greater Vallejo Recreation Dist</li> <li>Lansing Parks &amp; Recreation, M</li> <li>Eugene Parks &amp; Open Space, O</li> <li>Chattanooga Parks &amp; Outdoors</li> </ul>	x Ν ric DR 5, T
<ul> <li>9 Miami Parks &amp; Recreation, FL</li> <li>0 Greater Vallejo Recreation Dist</li> <li>1 Lansing Parks &amp; Recreation, Mi</li> <li>2 Eugene Parks &amp; Open Space, O</li> <li>3 Chattanooga Parks &amp; Outdoors</li> </ul>	ric DR 5, T
<ul> <li>Greater Vallejo Recreation Dist</li> <li>Lansing Parks &amp; Recreation, M</li> <li>Eugene Parks &amp; Open Space, O</li> <li>Chattanooga Parks &amp; Outdoors</li> </ul>	DR 5, T
<ol> <li>Lansing Parks &amp; Recreation, M</li> <li>Eugene Parks &amp; Open Space, O</li> <li>Chattanooga Parks &amp; Outdoors</li> </ol>	DR 5, T
<ul><li>2 Eugene Parks &amp; Open Space, C</li><li>3 Chattanooga Parks &amp; Outdoors</li></ul>	)R 5, T (Y
3 Chattanooga Parks & Outdoors	5, T (Y
~	Y
4 Louisville Parks & Recreation, k	
5 Allentown Parks & Recreation,	PP
6 Charleston Recreation, SC	
7 Hayward Area Recreation & Pa	rk
8 Nampa Parks & Recreation, ID	
9 Pittsburgh Citiparks, PA	
O Anchorage Parks & Recreation,	А
1 Lubbock Parks & Recreation, T	Х
2 San José Parks, Recreation & N	lei
3 Houston Parks & Recreation, T	Х
4 San Bernardino Parks, Recreati	on
5 Evansville Parks & Recreation,	Ν
6 Concord Recreation, CA	
7 Chula Vista Parks & Recreation	, C
8 Oakland Parks, Recreation & Yo	but
9 Lincoln Parks & Recreation, NE	
0 Mesquite Parks & Recreation, 7	Х
1 Cape Coral Parks & Recreation	, F
2 Phoenix Parks & Recreation, A	7
3 Nashville Metro Parks, TN	
4 Frisco Parks & Recreation, TX	
5 Little Rock Parks & Recreation,	AF
6 Richmond Parks, Recreation &	Сс
7 Burbank Parks & Recreation, C	A
8 Mobile Parks & Recreation, AL	
9 Springfield Park District, IL	
O Augusta Parks & Recreation, G	



nent, TX
arine, CA
СА
N
District, CA
nborhood Services, CA
,
& Community Services, CA
ł
Development, CA
nmunity Services, VA

# **TIKTOK CITY RANKINGS**



Note: The

total count for

agencies with TikTok is 37.

#### TIKTOK CITY RANKINGS

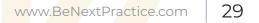
1	Elk Grove-Cosumnes Community Services District, CA 🛛 🖞
2	Cleveland Metroparks, OH
3	Minneapolis Park and Recreation Board, MN
4	Rockford Park District, IL
5	Cincinnati Parks, OH
6	Daly City Recreation, CA
7	Omaha Parks, Recreation & Public Property, NE
8	Louisville Parks & Recreation, KY
9	Downey Parks & Recreation, CA
10	North Charleston Parks & Recreation, SC
11	Tampa Parks & Recreation, FL
12	Indy Parks & Recreation, IN
13	Richmond Parks, Recreation & Community Services, VA
14	Fishers Parks & Recreation, IN
15	Fort Wayne Parks & Recreation, IN
16	Springfield Park District, IL
17	Chicago Park District, IL
18	Seattle Parks & Recreation, WA
19	Peoria Park District, IL
20	Ontario Parks & Recreation, CA

Spokane Parks & Recreation, WA 21 22 Fort Collins Recreation & Open Spa 23 Carmel Clay Parks & Recreation, IN Winston-Salem Recreation & Parks 24 25 Philadelphia Parks & Recreation, PA 26 Cincinnati Recreation Commission, 27 Austin Parks & Recreation, TX 28 Albany Parks & Recreation, NY 29 Dearborn Parks & Recreation, MI 30 Lewisville Parks & Recreation, TX 31 Dallas Parks & Recreation Departm 32 Houston Parks & Recreation, TX 33 Hayward Area Recreation & Park D 34 Clarksville Parks & Recreation, TN 35 Pompano Beach Parks & Recreatior 36 Raleigh Parks, Recreation & Cultura Kansas City Parks & Recreation, MO 37



ace, CO
l
, NC
ł
ОН
ient, TX
Pistrict, CA
n, FL
al Resources, NC







# **KEY TAKEAWAYS CITIES**



The Top 10 agencies in the rankings are from 7 different states, with Ohio, California, and Texas having two agencies each.

California – 2 Idaho – 1 Michigan – 1 Ohio – 2 Oregon – 1 Texas – 2 Tennessee – 1 nn Fo

# Followers - CITIES

**Most agencies have higher follower counts on Facebook** versus other social media with an average of 14,500+ on Facebook compared to 8,600+ for X (Twitter), 6,950+ for Instagram, and 310+ for YouTube. It is quite likely that since Facebook was available prior to X (Twitter), Instagram, and YouTube, it has been adopted by more agencies and used for a longer period of time. TikTok has only been available since 2018 and is still building its following in places where it is currently allowed for use.

**Followe** 

Facebook has almost 3x as many fans / followers per capita as Instagram and almost 4x as many as X (Twitter). Adjusting for population, through followers / fans per capita, on average 0.63% of an agency's population is a fan / follower on Facebook, 0.22% on Instagram, 0.17% on Twitter, 0.008% on YouTube and 0.02% on TikTok.

$\bigcirc$	
27	1

# **Frequency Of Posting - CITIES**

**Agencies post on Facebook most frequently** compared to sharing on any other social channel with an average of 1.07 posts / day on Facebook versus 0.85 tweets / day on X (Twitter) and 0.72 posts / day on Instagram. YouTube and TikTok have infrequent posting with an average of 0.03 posts/ day on YouTube and 0.02 posts / day on TikTok.



# **Interactions - CITIES**

**TikTok has the highest interactions per post** of any social media (though the sample size and follower counts are currently small) with an average of 29% of an agency's fans engaging with their posts. This is heavily skewed by select agencies (Minneapolis Park & Recreation Board and Louisville Parks & Recreation) that have fewer followers but remarkably high interactions.

Besides TikTok, Instagram has the highest interactions per post with an average of 0.9% of their followers interacting with each post while Facebook and X (Twitter) have average interaction levels of 0.3% and 0.07% respectively.

Instagram has 3x interactions per post compared to Facebook and 13x interactions per post compared to X (Twitter).

# Followers / Fans Per Capita - CITIES



Average posts / day Median posts / day	1.07 (down from 1.23 in 2022) 0.84 (down from 1.02 in 2022)
Most posts / day	<ol> <li>New Orleans Recreation Development Commission, LA</li> <li>Detroit Parks &amp; Recreation, MI</li> <li>Nashville MetroParks, TN</li> <li>Jurupa Area Recreation &amp; Park District, CA</li> <li>Pittsburgh Citiparks, PA</li> <li>Lee's Summit Parks &amp; Recreation, MO</li> <li>Columbus Parks &amp; Recreation, GA</li> <li>Chattanooga Parks &amp; Outdoors, TN</li> <li>Raleigh Parks, Recreation &amp; Cultural Resources, NC</li> <li>Dallas Parks &amp; Recreation Department, TX</li> </ol>

#### **Post Interactions**

Average Interactions	0.29 (up from 0.21 in 2022)
Median Interactions	0.18 (up from 0.15 in 2022)
Most Interactions	<ol> <li>San Diego Parks &amp; Recreation, CA</li> <li>Elizabeth Recreation, NJ</li> <li>Birmingham Parks &amp; Recreation, AL</li> <li>Hialeah Parks and Recreation, FL</li> <li>Surprise Parks and Recreation, AZ</li> <li>Providence Parks, RI</li> <li>Newark Recreation, Cultural Affairs &amp; Senior Services, NJ</li> <li>North Charleston Parks &amp; Recreation, SC</li> <li>Quincy Recreation, MA</li> <li>Pompano Beach Parks &amp; Recreation, FL</li> </ol>

Fans / Followers*		
Average Fans / Followers Median Fans / Followers	14,547 (down fron cities with fewer 10,377 (down fron cities with fewer	
Most Fans	<ol> <li>New York City F</li> <li>Cleveland Met</li> <li>Detroit Parks 8</li> <li>Chicago Park F</li> <li>San Antonio Park</li> <li>Cincinnati Park</li> <li>New Haven Yo</li> </ol>	

FACEBOOK

- 8. Austin Parks & Recreation, TX
- 10. Indy Parks & Recreation, IN

#### Fans / Followers Per Capita\*\*

Average Fans / Followers per capita Median Fans / Followers per capita	0.63 (up from 0.43 in 0.47 (up from 0.31 in 2
Most Interactions	<ol> <li>Cleveland MetroPat</li> <li>New Haven Youth &amp;</li> <li>Sugar Land Parks &amp;</li> <li>Round Rock Parks</li> <li>New Braunfels Park</li> <li>Fishers Parks &amp; Red</li> <li>Fishers Parks &amp; Red</li> <li>McAllen Parks &amp; Red</li> <li>Conroe Parks &amp; Red</li> <li>Clarksville Parks &amp; I</li> <li>Carmel Clay Parks</li> </ol>

\*Fan counts are from a point in time and subject to change

\*\*Per capita counts are based on fans / followers and population from a point in time and subject to change

\*Fan counts are from a point in time and subject to change \*\*Per capita counts are based on fans / followers and population from a point in time and subject to change



m 21,255 in 2022; due to adding smaller total followers to the rankings model) m 14,700 in 2022; due to adding smaller total followers to the rankings model)

Parks & Recreation, NY roParks, OH & Recreation, MI District, IL Parks & Recreation, TX ks, OH outh & Recreation, CT 9. Virginia Beach Parks & Recreation, VA

2022)

2022)

arks, OH & Recreation, CT & Recreation, TX s & Recreation, TX rks & Recreation, TX ecreation, IN ecreation, TX ecreation, TX Recreation, TN s & Recreation, IN



GRAM	Ø	

#### Average posts / day 0.72 (down from 0.76 in 2022) Median posts / day 0.48 (down from 0.51 in 2022) Most posts / day 1. New Orleans Recreation Development Commission, LA 2. Detroit Parks & Recreation, MI 3. Jurupa Area Recreation & Park District, CA 4. Pittsburgh Citiparks, PA 5. Raleigh Parks, Recreation & Cultural Resources, NC 6. Lee's Summit Parks & Recreation, MO 7. Chattanooga Parks & Outdoors, TN 8. Houston Parks & Recreation, TX 9. Seattle Parks & Recreation, WA 10. Rio Rancho Parks, Recreation & Community Services, NM

#### **Post Interactions**

Average Interactions	0.91 (down from 1.08 in 2022)
Median Interactions	0.65 (down from 0.78 in 2022)
Most Interactions	<ol> <li>Spokane Parks &amp; Recreation, WA</li> <li>Antioch Recreation Department, KS</li> <li>Sterling Heights Parks &amp; Recreation, MI</li> <li>Pearland Parks &amp; Recreation, TX</li> <li>Overland Park Parks &amp; Recreation, KS</li> <li>Fullerton Parks &amp; Recreation, CA</li> <li>Orlando Families, Parks &amp; Recreation, FL</li> <li>Thornton Parks, Recreation &amp; Community Programs, CO</li> <li>North Charleston Parks &amp; Recreation &amp; Community Services, CA</li> </ol>

Fans / Followers*	
Average Fans / Followers Median Fans / Followers	6,967 (down from 11,16 with fewer total follow 3,262 (down from 3,73 with fewer total follow
Most Fans	<ol> <li>New York City Parks</li> <li>Cleveland MetroPar</li> <li>Cincinnati Parks, OF</li> <li>Chicago Park District</li> <li>Boise Parks &amp; Recret</li> <li>Philadelphia Parks &amp;</li> <li>Austin Parks &amp; Recret</li> <li>Detroit Parks &amp; Recret</li> </ol>

) INSTAGRAM

#### Fans / Followers Per Capita\*\*

Average Fans / Followers per capita	0.22 (up from 0.18 in
Median Fans / Followers per capita	0.16 (up from 0.10 in 2
Most Fans per capita	<ol> <li>Cleveland MetroPa</li> <li>Cincinnati Parks, C</li> <li>Boise Parks &amp; Recr</li> <li>Temecula Commu</li> <li>Bend Park &amp; Recre</li> <li>Carmel Clay Parks</li> <li>New Braunfels Par</li> <li>Spokane Parks &amp; R</li> <li>Clarksville Parks &amp;</li> <li>Round Rock Parks</li> </ol>



in 2022; due to adding smaller cities vers to the rankings model) 6 in 2022; due to adding smaller cities vers to the rankings model)

& Recreation, NY rks, OH ct, IL eation, ID & Recreation, PA eation, TX reation, MI 9. San Francisco Recreation & Parks, CA

10. Kansas City Parks & Recreation, MO

2022)

2022)

arks, OH ЭΗ reation, ID unity Services, CA eation District, OR & Recreation, IN rks & Recreation, TX Recreation, WA Recreation. TN ks & Recreation, AR

\*\*Per capita counts are based on fans / followers and population from a point in time and subject to change

www.BeNextPractice.com 35



Average tweets / day Median tweets / day	0.85 (down from 1.47 in 2022) 0.38 (down from 0.97 in 2022)
Most tweets / day	1. San Francisco Recreation & Parks, CA
	2. Washington D.C. Parks & Recreation, DC
	3. Dallas Parks & Recreation, TX
	4. Plano Parks & Recreation, TX
	5. Pittsburgh Citiparks, PA
	6. Raleigh Parks, Recreation & Cultural Resources, NC
	7. Seattle Parks & Recreation, WA
	8. Boston Parks & Recreation, MA
	9. New York City Parks & Recreation, NY
	10. Houston Parks & Recreation, TX

#### **Tweet Interactions**

Average Interactions	0.07 (same as 2022)
Median Interactions	0.03 (down from 0.04 in 2022)
Most Interactions	<ol> <li>Chattanooga Parks &amp; Outdoors, TN</li> <li>Santa Ana Parks &amp; Recreation, CA</li> <li>Carrollton Parks &amp; Recreation, TX</li> <li>Wichita Park &amp; Recreation, KS</li> <li>Orlando Families, Parks &amp; Recreation, FL</li> <li>Manchester Parks &amp; Recreation, NH</li> <li>Billings Parks &amp; Recreation, MT</li> <li>Lewisville Parks &amp; Recreation, AZ</li> <li>Virginia Beach Parks &amp; Recreation, VA</li> </ol>

(X) TWITTEI	
Average Fans / Followers Median Fans / Followers	8,625 (down from 14,8 (Twitter) resulting in re cities with fewer total 2,906 (down from 5,86 resulting in reduced a with fewer total follow
Most Fans / Followers	<ol> <li>New York City Depart</li> <li>Cleveland MetroPart</li> <li>Chicago Park District</li> <li>Seattle Parks &amp; Recrit</li> <li>Cincinnati Parks, OH</li> <li>San Francisco Recrit</li> <li>San Francisco Recrit</li> <li>Philadelphia Parks &amp;</li> <li>Washington DC Part</li> <li>Raleigh Parks, Recrit</li> <li>Indy Parks &amp; Recrit</li> </ol>

Fans /	/ Fol	lowers	Per	Capita**	
--------	-------	--------	-----	----------	--

Average Fans / Followers per capita Median Fans / Followers per capita	0.17 (down from 0.18 i 0.11 (up from 0.10 in 20
Most Fans / Followers per capita	<ol> <li>Cleveland MetroPar</li> <li>Cincinnati Parks, O</li> <li>Fishers Parks &amp; Rec</li> <li>Ann Arbor Parks &amp;</li> <li>Bend Park &amp; Recrea</li> <li>Naperville Park Dis</li> <li>Carmel Clay Parks &amp;</li> <li>Boise Parks &amp; Recrea</li> <li>Seattle Parks &amp; Rec</li> <li>McAllen Parks &amp; Rec</li> </ol>



802 in 2022; due to changes at X educed adoption and adding smaller followers to the rankings model) 61 in 2022; due to changes at X (Twitter)

adoption and adding smaller cities vers to the rankings model)

rtment of Parks & Recreation, NY ks, OH ct, IL reation, WA eation & Parks, CA & Recreation, PA rks & Recreation, DC eation & Cultural Resources, NC

ation, IN

in 2022)

2022)

arks, OH ЭН creation, IN Recreation, MI eation District, OR strict, IL & Recreation, IN reation, ID creation, WA Recreation, TX

\*\*Per capita counts are based on fans / followers and population from a point in time and subject to change

YOUTUBE



#### Posts

Average posts / day	0.03 (down from 0.05 in 2022)
Median posts / day	0.004 (down from 0.01 in 2022)
Most posts / day	<ol> <li>Austin Parks &amp; Recreation, TX</li> <li>Dallas Parks &amp; Recreation, TX</li> <li>Minneapolis Park &amp; Recreation Board, MN</li> <li>Fargo Parks, ND</li> <li>Milwaukee Recreation, WI</li> <li>Washington DC Parks &amp; Recreation, D.C.</li> <li>Chicago Park District, IL</li> <li>Rockford Park District, IL</li> <li>Chesapeake Parks, Recreation &amp; Tourism, VA</li> <li>Portland Parks &amp; Recreation, OR</li> </ol>

#### **Post Interactions**

Average Interactions	0.39 (up from 0.26 in 2022)
Median Interactions	0.00 (down from 0.01 in 2022)
Most Interactions	<ol> <li>Mesquite Parks &amp; Recreation, TX</li> <li>Elgin Parks &amp; Recreation, IL</li> <li>Miami Parks &amp; Recreation, FL</li> <li>Concord Recreation, CA</li> <li>Philadelphia Parks &amp; Recreation, PA</li> <li>Dearborn Parks &amp; Recreation, MI</li> <li>Columbus Recreation and Parks, OH</li> <li>Columbus Parks &amp; Recreation, GA</li> <li>Providence Parks, RI</li> <li>Tucson Parks &amp; Recreation, AZ</li> </ol>

Fans / Subscribers*	
Average Fans / Subscribers Median Fans / Followers Most Fans	<ul> <li>318 (down from 477 in cities with fewer total</li> <li>91 (down from 206 in with fewer total follow</li> <li>1. New York City Depa</li> <li>2. Austin Parks &amp; Rec</li> <li>3. Chicago Park Distri</li> <li>4. Denver Parks &amp; Rec</li> <li>5. Tucson Parks &amp; Rec</li> <li>6. Cleveland Metropa</li> <li>7. San Francisco Recri</li> <li>8. Des Moines Parks &amp;</li> <li>9. Los Angeles Recrea</li> <li>10. Portland Parks &amp; F</li> </ul>

YOUTUBE

#### Fans / Subscribers Per Capita\*\*

Average Fans / Subscribers per capita	0.008 (up from 0.00
Median Fans / Subscribers per capita	0.003 (same as 0.00
Most Fans / Subscribers per capita	<ol> <li>Daly City Recreati</li> <li>Rockford Park Dis</li> <li>Des Moines Parks</li> <li>Carmel Clay Park</li> <li>Austin Parks &amp; Re</li> <li>Cleveland Metrop</li> <li>Tucson Parks &amp; Re</li> <li>Pasadena Parks,</li> <li>Fullerton Parks &amp;</li> </ol>



in 2022; due to and adding smaller al followers to the rankings model) 2022; due to and adding smaller cities wers to the rankings model)

artment of Parks & Recreation, NY reation, TX rict, IL creation, CO creation, AZ arks, OH reation & Parks, CA & Recreation, IA ation & Parks, CA

Recreation, OR

06 in 2022)

03 in 2022)

tion, CA istrict, IL ks & Recreation, IA ks & Recreation, IN ecreation, TX parks, OH Recreation, AZ Recreation & Community Services, CA & Recreation, CA umnes Community Services District, CA

\*\*Per capita counts are based on fans / followers and population from a point in time and subject to change



Average posts / day Median posts / day	0.03 (same as 0.03 in 2022) 0.01 (same as 0.01 in 2022)
Most posts / day	<ol> <li>Rockford Park District, IL</li> <li>Daly City Recreation, CA</li> <li>Cleveland MetroParks, OH</li> <li>Elk Grove-Cosumnes Community Services District, CA</li> <li>Tampa Parks &amp; Recreation, FL</li> <li>Downey Parks &amp; Recreation, CA</li> <li>Carmel Clay Parks &amp; Recreation, IN</li> <li>Springfield Park District, IL</li> <li>North Charleston Parks &amp; Recreation, SC</li> </ol>
	10. Seattle Parks & Recreation, WA

#### **Post Interactions**

Average Interactions	29 (down from 41 in 2022)
Median Interactions	0.00 (same as 0.00 in 2022)
Most Interactions	<ol> <li>Minneapolis Park &amp; Recreation Board, MN</li> <li>Seattle Parks &amp; Recreation, WA</li> <li>Cincinnati Parks, OH</li> <li>Tampa Parks &amp; Recreation, FL</li> <li>Louisville Parks &amp; Recreation, KY</li> <li>Omaha Parks, Recreation &amp; Public Property, NE</li> <li>North Charleston Parks &amp; Recreation, SC</li> <li>Chicago Park District, IL</li> <li>Richmond Parks, Recreation &amp; Community Services, VA</li> <li>Downey Parks &amp; Recreation, CA</li> </ol>

TIK TOK



#### Followers\*

Average Followers Median Followers

Most Followers

429 (up from 195 in 2022) 101 (up from 59.5 in 2022) 1. Elk Grove-Cosumnes Community Services District, CA 2. Cleveland MetroParks, OH 3. Rockford Park District, IL 4. Omaha Parks, Recreation & Public Property, NE 5. Indy Parks & Recreation, IN 6.. Peoria Park District, IL 7. Ontario Parks & Recreation, CA 8. Daly City Recreation, CA 9. Louisville Parks & Recreation, KY

10. Cincinnati Parks, OH

rom 0.004 in from 0.001 i
ve-Cosumnes nd MetroPar rd Park Distri ty Recreatior Park District, p Parks & Rec y Parks & Recrea arks & Recrea s Parks & Recrea



n 2022)

in 2022)

es Community Services District, CA rks, OH rict, IL on, CA t, IL creation, CA ecreation, CA reation & Public Property, NE ation, IN ecreation, IN

\* Fan counts are from a point in time and subject to change \*\*Per capita counts are based on fans / followers and population from a point in time and subject to change

# **CHANGE FROM 2022 TO 2023**

Trends between 2022 and 2023 revealed insights in engagement across agencies and social media platforms.

**Posts:** All social media have fewer average and median posts / day in 2023 as compared to 2022 with TikTok being unchanged.

**Interactions:** Facebook is the only one with higher average and median interactions per post in 2023 compared to 2022.

Fans / Followers: Tik Tok is the only one with an increase in average and median fans from 2022 to 2023.

#### Per Capita Fans /

Followers: Only X (Twitter) has fewer average and median per capita fans / followers in 2023 compared to 2022.

	Posts Average / Day			Posts Median / Day		
	2022	2023	% change	2022	2023	% change
Facebook	1.23	1.07	-13%	1.02	0.84	-18%
Instagram	0.76	0.72	-5%	0.51	0.48	-6%
X (Twitter)	1.47	0.85	-42%	0.97	0.38	-61%
YouTube	0.05	0.03	-40%	0.01	0.004	-60%
TikTok	0	0	0%	0	0	0%
		ost Interac rage Inter		Post Interactions Median Interactions		
	2022	2023	% change	2022	2023	% change
Facebook	0.21	0.29	38%	0.15	0.18	20%
Instagram	1.08	0.91	-16%	0.78	0.65	-17%
X (Twitter)	0.07	0.07	0%	0.04	0.03	-25%
YouTube	0.26	0.39	50%	0.01	0.00	-100%
TikTok	41	29	-29%	0.01	0.00	-100%
	Fans / Followers Average #			Fans / Followers Median #		
	Fa			Fa		
	Fa 2022			Fa 2022		
Facebook		Average	#		Median	#
Facebook Instagram	2022	Average 2023	# % change	2022	Median 2023	# % change
	2022 21255	Average 2023 14547	# % change -32%	2022 14700	Median 2023 10,377	# % change -29%
Instagram	2022 21255 11160	Average 2023 14547 6967	# % change -32% -38%	2022 14700 3736	Median 2023 10,377 3262	# % change -29% -13%
Instagram X (Twitter)	2022 21255 11160 14,802	Average 2023 14547 6967 8625	# % change -32% -38% -42%	2022 14700 3736 5861	Median 2023 10,377 3262 2906	# % change -29% -13% -50%
Instagram X (Twitter) YouTube	2022 21255 11160 14,802 477 195	Average 2023 14547 6967 8625 322 429	# % change -32% -38% -42% -32% 120% Per Capita	2022 14700 3736 5861 206 59.5	Median 2023 10,377 3262 2906 91 101	# % change -29% -13% -50% -56% 70% Per Capita
Instagram X (Twitter) YouTube	2022 21255 11160 14,802 477 195	Average 2023 14547 6967 8625 322 429	# % change -32% -38% -42% -32% 120% Per Capita	2022 14700 3736 5861 206 59.5	Median 2023 10,377 3262 2906 91 101	# % change -29% -13% -50% -56% 70% Per Capita
Instagram X (Twitter) YouTube	2022 21255 11160 14,802 477 195 Fans / F	Average 2023 14547 6967 8625 322 429 Followers Average	# % change -32% -38% -42% -32% 120% Per Capita #	2022 14700 3736 5861 206 59.5 Fans / F	Median 2023 10,377 3262 2906 91 101 -ollowers Median	# % change -29% -13% -50% -56% 70% Per Capita #
Instagram X (Twitter) YouTube TikTok	2022 21255 11160 14,802 477 195 Fans / F 2022	Average 2023 14547 6967 8625 322 429 ollowers Average 2023	# % change -32% -38% -42% -32% 120% Per Capita # % change	2022 14700 3736 5861 206 59.5 Fans / F 2022	Median 2023 10,377 3262 2906 91 101 	# % change -29% -13% -50% -56% 70% Per Capita # % change
Instagram X (Twitter) YouTube TikTok Facebook	2022 21255 11160 14,802 477 195 Fans / F 2022 0.43	Average 2023 14547 6967 8625 322 429 Followers Average 2023 0.63	# % change -32% -38% -42% -32% 120% Per Capita # % change 47%	2022 14700 3736 5861 206 59.5 Fans / F 2022 0.31	Median 2023 10,377 3262 2906 91 101 	# % change -29% -13% -50% -56% 70% Per Capita # % change 52%
Instagram X (Twitter) YouTube TikTok Facebook Instagram	2022 21255 11160 14,802 477 195 Fans / F 2022 0.43 0.18	Average 2023 14547 6967 8625 322 429 Followers Average 2023 0.63 0.22	# % change -32% -38% -42% 120% Per Capita # % change 47% 22%	2022 14700 3736 5861 206 59.5 Fans / F 2022 0.31 0.1	Median 2023 10,377 3262 2906 91 101 	# % change -29% -13% -50% -56% 70% Per Capita # % change 52% 60%
Instagram X (Twitter) YouTube TikTok Facebook Instagram X (Twitter)	2022 21255 11160 14,802 477 195 Fans / F 2022 0.43 0.18 0.18	Average 2023 14547 6967 8625 322 429 ollowers Average 2023 0.63 0.22 0.17	# % change -32% -38% -42% 120% Per Capita # % change 47% 22% -6%	2022 14700 3736 5861 206 59.5 Fans / F 2022 0.31 0.1 0.1	Median 2023 10,377 3262 2906 91 101 	# % change -29% -13% -50% -56% 70% Per Capita # % change 52% 60% 10%

## Agencies

Out of the 91 agencies ranked in the 2022 Social Media Ranking, 64 agencies showed an overall improvement in social media use and engagement in 2023.

The largest improvement was observed with Facebook use with

# **OVERALL INCREASE - CITIES**

Top 20 agencies with the most Overall Social Media Engagement increase from 2022-2023 (ranked):

1	Boise Parks & Recreation, ID
2	Cleveland Metroparks, OH
3	Santa Ana Parks & Recreation, IN
4	Scottsdale Parks & Recreation, AZ
5	Washington DC Parks & Recreation, DC
6	Arlington Parks & Recreation, TX
7	Memphis Parks, TN
8	Omaha Parks, Recreation & Public Prop
9	Winston-Salem Recreation & Parks, NC
10	Fresno PARCS, CA
11	Spokane Parks & Recreation, WA
12	St. Paul Parks & Recreation, MN
13	Raleigh Parks, Recreation & Cultural Res
14	Richmond Parks, Recreation & Commur
15	San Antonio Parks & Recreation, TX
16	Seattle Parks & Recreation, WA
17	Fort Wayne Parks & Recreation, IN
18	Tucson Parks & Recreation, AZ
19	Lincoln Parks & Recreation, NB
20	Pittsburgh Citiparks, PA

#### **M** NEXT PRACTICE PARTNERS

68 agencies showing improvement followed by Instagram with 59 agencies improving their Instagram engagement and 25 agencies improving their X (Twitter) engagement. Only 4 and 5 agencies improved their YouTube and TikTok engagement, respectively.

	2
	3
2	
erty, NE	
sources, NC	
nity Services, VA	

# **FACEBOOK INCREASE** (2022 – 2023)



Top 20 agencies with the Highest Increase in Facebook Engagement from 2022-2023 (ranked):

1	Boise Parks & Recreation, ID
2	Pittsburgh Citiparks, PA
3	Omaha Parks, Recreation & Public Property, NE
4	Memphis Parks, TN
5	St. Paul Parks & Recreation, MN
6	Tucson Parks & Recreation, AZ
7	Winston-Salem Recreation & Parks, NC
8	Lincoln Parks & Recreation, NB
9	Louisville Parks & Recreation, KY
10	Boston Parks & Recreation, MA
11	Fresno PARCS, CA
12	Minneapolis Park and Recreation Board, MN
13	Milwaukee Recreation, WI
14	Fort Wayne Parks & Recreation, IN
15	Tulsa Park & Recreation, OK
16	Phoenix Parks & Recreation, AZ
17	Spokane Parks & Recreation, WA
18	Virginia Beach Parks & Recreation, VA
19	Colorado Springs Parks, Recreation & Cultural Services, CO
20	San Antonio Parks & Recreation, TX

## > INSTAGRAM INCREASE (2022 – 2023)

Top 20 agencies with the Highest Increase in Instagram Engagement from 2022-2023 (ranked):

1	Cleveland Metroparks, OH
2	Santa Ana Parks & Recreation, IN
3	Boise Parks & Recreation, ID
4	Detroit Parks & Recreation, MI
5	Scottsdale Parks & Recreation, AZ
6	Washington DC Parks & Recreation, DC
7	Arlington Parks & Recreation, TX
8	Cincinnati Parks, OH
9	Seattle Parks & Recreation, WA
10	Richmond Parks, Recreation & Commur
11	Spokane Parks & Recreation, WA
12	Raleigh Parks, Recreation & Cultural Res
13	Fresno PARCS, CA
14	New York City Parks & Recreation, NY
15	Winston-Salem Recreation & Parks, NC
16	Dallas Parks & Recreation Department,
17	San Bernardino Parks, Recreation & Cor
18	Memphis Parks, TN
19	San Antonio Parks & Recreation, TX
20	Sacramento Youth, Parks & Community





<b>P</b>	
2	
<b>A</b>	
2	
nity Services, VA	
sources, NC	
	_
TX	
mmunity Services, CA	
Enrichment, CA	

# **X (TWITTER) INCREASE** (2022 - 2023)



Top 20 agencies with the Highest Increase in Engagement on X (Twitter) from 2022-2023 (ranked):

1	Washington DC Parks & Recreation, DC
2	Raleigh Parks, Recreation & Cultural Resources, NC
3	St. Paul Parks & Recreation, MN
4	Santa Ana Parks & Recreation, IN
5	Memphis Parks, TN
6	New Orleans Parks & Parkways, LA
7	Miami Parks & Recreation, FL
8	San Antonio Parks & Recreation, TX
9	Fort Wayne Parks & Recreation, IN
10	Durham Parks & Recreation, NC
11	Baltimore Recreation & Parks, MD
12	Tampa Parks & Recreation, FL
13	Spokane Parks & Recreation, WA
14	Austin Parks & Recreation, TX
15	Madison Parks, WI
16	Virginia Beach Parks & Recreation, VA
17	Omaha Parks, Recreation & Public Property, NE
18	Houston Parks & Recreation, TX
19	Colorado Springs Parks, Recreation & Cultural Services, CO
20	Columbus Recreation & Parks, OH

## **YOUTUBE INCREASE** (2022 - 2023)

The following agencies had an Increase in Engagement on YouTube from 2022-2023 (ranked):

1	Tucson Parks & Recreation, AZ
2	Washington DC Parks & Recreation, DO
3	Columbus Recreation & Parks, OH
4	Austin Parks & Recreation, TX

## **TIKTOK INCREASE** (2022 – 2023)

The following agencies had an Increase in Engagement on TikTok from 2022-2023 (ranked):


1	Minneapolis Park and Recreation Boarc
2	Cincinnati Parks, OH
3	Omaha Parks, Recreation & Public Prop
4	Cleveland Metroparks, OH
5	Chicago Park District, IL











# 5 **METHODOLOGY**

**THE 267 CITIES WERE SOURCED FROM** THE U.S. CENSUS DATA AND INCLUDE ALL **CITIES WITH A POPULATION GREATER TH 100,000 RESIDENTS THAT HAVE A PARKS AND RECREATION AGENCY.** 

As indicated in the Findings, these rankings include Facebook, Instagram, (X) Twitter, and YouTube. Tik Tok was not included in the overall rankings since the ability to use it may be restricted in certain states or municipal agencies.





**US Census** 

Census

# **5.2 RANKINGS MODEL**

The model includes:





# 6. NEXT PRACTICE PARTNERS

be different

# **WHO WE ARE**

is a team committed to building a more inclusive and innovative future for all through our planning, training, and technology services.

The Company is based in Central Indiana and our team works globally. Our team's 50+ years of experience spans Fortune 100 **Companies** including Disney and Target, the Summer Olympics and Paralympics, The Super Bowl, NBA All-Star, TEDx and gold medal parks and recreation agencies.

# **Know More**

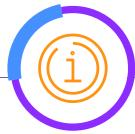
#### www.BeNextPractice.com

For questions and comments on the report, please reach out to Next Practice Partners at www.benextpractice.com/connect.html

Copyright ©2024 Next Practice Partners | All Rights Reserved







www.BeNextPractice.com

51

# **APPENDICES**



\_\_\_\_

Note: This is the complete list of the overall rankings for all 267 cities included in this report.

1	Cleveland Metroparks, OH
2	Chattanooga Parks & Outdoors, TN
3	Cincinnati Parks, OH
4	Boise Parks & Recreation, ID
5	Hillsboro Parks & Recreation, OR
6	Detroit Parks & Recreation, MI
7	Temecula Community Services, CA
8	Roseville Parks, Recreation & Libraries, CA
9	Round Rock Parks & Recreation, TX
10	New Braunfels Parks & Recreation, TX
11	Grand Rapids Parks & Recreation, MI
12	Spokane Parks & Recreation, WA
13	High Point Parks & Recreation, NC
14	Tyler Parks and Recreation, TX
15	Rialto Parks, Recreation & Community Services, CA
16	Brownsville Parks & Recreation, TX
17	Goodyear Parks & Recreation, AZ
18	Pomona Community Services, CA
19	Jurupa Area Recreation & Park District, CA
20	McAllen Parks & Recreation, TX
21	Santa Maria Recreation & Parks, CA
22	Minneapolis Park and Recreation Board, MN
23	Lee's Summit Parks & Recreation, MO
24	Fort Lauderdale Parks & Recreation, FL
25	Pompano Beach Parks & Recreation, FL
26	Pueblo Parks & Recreation, CO
27	Pittsburgh Citiparks, PA
28	Oxnard Recreation & Community Services, CA





29	Peoria Park District, IL
30	Waco Parks & Recreation, TX
31	Fishers Parks & Recreation, IN
32	Syracuse Parks & Recreation, NY
33	Lexington Parks & Recreation, KY
34	Hesperia Recreation & Park District, CA
35	Everett Parks & Community Services, WA
36	Thousand Oaks - Conejo Recreation & Park District, CA
37	Bend Park & Recreation District, OR
38	Vacaville Parks & Recreation, CA
39	Elk Grove - Cosumnes Community Services District, CA
40	Mobile Parks & Recreation, AL
41	Milwaukee Recreation, WI
42	Pasadena Parks & Recreation, TX
43	San Bernardino Parks, Recreation & Commu- nity Services, CA
44	Carmel Clay Parks & Recreation, IN
45	Santa Ana Parks & Recreation, IN
46	Denton Parks & Recreation, TX
47	Riverside Parks, Recreation & Community Services CA
48	Seattle Parks & Recreation, WA
49	Boulder Parks & Recreation, CO
50	San Francisco Recreation & Parks, CA
51	Fullerton Parks & Recreation, CA
52	Overland Park Parks & Recreation, KS
53	Pearland Parks & Recreation, TX
54	Lakeland Parks, Recreation, & Cultural Arts, FL

53

55	St. Paul Parks & Recreation, MN
56	Allen Parks & Recreation, TX
57	Greensboro Parks & Recreation, NC
58	Scottsdale Parks & Recreation, AZ
59	Oceanside Parks & Recreation, CA
60	Fargo Park District, ND
61	Boston Parks & Recreation, MA
62	Grand Prairie Parks, Arts & Recreation, TX
63	Sioux Falls Parks & Recreation, SD
64	Des Moines Parks & Recreation, IA
65	Rio Rancho Parks, Recreation & Community Services, NM
66	San Antonio Parks & Recreation, TX
67	Springfield Park District, IL
68	Clarksville Parks & Recreation, TN
69	Frisco Parks & Recreation, TX
70	Warren Parks & Recreation, MI
71	Murfreesboro Parks & Recreation, TN
72	Winston-Salem Recreation & Parks, NC
73	Durham Parks & Recreation, NC
74	Surprise Parks & Recreation, AZ
75	Gilbert Parks & Recreation, AZ
76	South Bend Venues Parks & Arts, IN
77	Anchorage Parks & Recreation, AK
78	Westminster Parks, Recreation & Libraries, CO
79	Rockford Park District, IL
80	Arlington Parks & Recreation, TX
81	Shreveport Public Assembly & Recreation, LA
82	Clearwater Parks & Recreation, FL
83	Kent Parks, Recreation & Community Ser- vices, WA
84	Washington DC Parks & Recreation, DC
85	Eugene Parks & Open Space, OR

86	Raleigh Parks, Recreation & Cultural Resources, NC
87	North Charleston Parks & Recreation, SC
88	Daly City Recreation, CA
89	Plano Parks & Recreation, TX
90	Modesto Parks, Recreation, & Neighborhoods, CA
91	Greater Vallejo Recreation District, CA
92	Sterling Heights Parks & Recreation, MI
93	Santa Rosa Recreation & Parks, CA
94	New York City Parks & Recreation, NY
95	Vancouver Parks, Recreation & Cultural Services, WA
96	Kansas City Parks & Recreation, MO
97	Buckeye Parks & Recreation, AZ
98	Green Bay Parks, Recreation & Forestry, WI
99	St. Petersburg Parks & Recreation, FL
100	Cedar Rapids Parks & Recreation, IA
101	Madison Parks, WI
102	Colorado Springs Parks, Recreation & Cultural Services, CO
103	Santa Clara Parks & Recreation, CA
104	McKinney Parks & Recreation, TX
105	Las Cruces Parks & Recreation, NM
106	San Mateo Parks & Recreation, CA
107	Fresno PARCS, CA
108	Downey Parks & Recreation, CA
109	Memphis Parks, TN
110	Joliet Park District, IL
111	Lansing Parks & Recreation, MI
112	Omaha Parks, Recreation & Public Property, NE
113	Abilene Parks & Recreation, TX
114	Akron Recreation & Parks, OH
115	Louisville Parks & Recreation, KY

116	Tampa Parks & Recreation, FL
117	Laredo Parks & Recreation, TX
118	Wichita Park & Recreation, KS
119	Portland Parks & Recreation, OR
120	Nampa Parks & Recreation, ID
121	Rochester Park & Recreation, MN
122	Cape Coral Parks & Recreation, FL
123	Richmond Parks, Recreation & Community Services, VA
124	Chula Vista Parks & Recreation, CA
125	Meridian Parks & Recreation, ID
126	Naperville Park District, IL
127	Virginia Beach Parks & Recreation, VA
128	Orange Community Services, CA
129	Aurora Parks, Recreation & Open Space, CO
130	Wilmington Parks & Recreation, DE
131	Austin Parks & Recreation, TX
132	Mesa Parks, Recreation & Community Facili- ties, AZ
	Mesa Parks, Recreation & Community Facili-
132	Mesa Parks, Recreation & Community Facili- ties, AZ
132 133	Mesa Parks, Recreation & Community Facili- ties, AZ Albany Parks & Recreation, NY
132 133 134	Mesa Parks, Recreation & Community Facili- ties, AZ Albany Parks & Recreation, NY Antioch Recreation Department, CA
132 133 134 135	Mesa Parks, Recreation & Community Facili- ties, AZ Albany Parks & Recreation, NY Antioch Recreation Department, CA Columbia Parks & Recreation, MO
132 133 134 135 136	Mesa Parks, Recreation & Community Facili- ties, AZ Albany Parks & Recreation, NY Antioch Recreation Department, CA Columbia Parks & Recreation, MO Conroe Parks & Recreation, TX Hampton Parks, Recreation & Leisure Ser-
132 133 134 135 136 137	Mesa Parks, Recreation & Community Facili- ties, AZ Albany Parks & Recreation, NY Antioch Recreation Department, CA Columbia Parks & Recreation, MO Conroe Parks & Recreation, TX Hampton Parks, Recreation & Leisure Ser- vices, VA
132 133 134 135 136 137 138	Mesa Parks, Recreation & Community Facili- ties, AZ Albany Parks & Recreation, NY Antioch Recreation Department, CA Columbia Parks & Recreation, MO Conroe Parks & Recreation, TX Hampton Parks, Recreation & Leisure Ser- vices, VA Lubbock Parks & Recreation, TX
132 133 134 135 136 137 138 139	Mesa Parks, Recreation & Community Facili- ties, AZ Albany Parks & Recreation, NY Antioch Recreation Department, CA Columbia Parks & Recreation, MO Conroe Parks & Recreation, TX Hampton Parks, Recreation, TX Hampton Parks & Recreation, TX Lubbock Parks & Recreation, TX
132 133 134 135 136 137 138 139 140	Mesa Parks, Recreation & Community Facili- ties, AZ Albany Parks & Recreation, NY Antioch Recreation Department, CA Columbia Parks & Recreation, MO Conroe Parks & Recreation, TX Hampton Parks, Recreation & Leisure Ser- vices, VA Lubbock Parks & Recreation, TX Fort Wayne Parks & Recreation, IN Providence Parks, RI Thornton Parks, Recreation & Community
132 133 134 135 136 137 138 139 140 141	Mesa Parks, Recreation & Community Facili- ties, AZ Albany Parks & Recreation, NY Antioch Recreation Department, CA Columbia Parks & Recreation, MO Conroe Parks & Recreation, TX Hampton Parks, Recreation & Leisure Ser- vices, VA Lubbock Parks & Recreation, TX Fort Wayne Parks & Recreation, IN Providence Parks, RI Thornton Parks, Recreation & Community Programs, CO
132 133 134 135 136 137 138 139 140 141 142	Mesa Parks, Recreation & Community Facili- ties, AZ Albany Parks & Recreation, NY Antioch Recreation Department, CA Columbia Parks & Recreation, MO Conroe Parks & Recreation, TX Hampton Parks, Recreation & Leisure Ser- vices, VA Lubbock Parks & Recreation, TX Fort Wayne Parks & Recreation, IN Providence Parks, RI Thornton Parks, Recreation & Community Programs, CO Hialeah Parks & Recreation, FL
132 133 134 135 136 137 138 139 140 141 142 143	Mesa Parks, Recreation & Community Facili- ties, AZ Albany Parks & Recreation, NY Antioch Recreation Department, CA Columbia Parks & Recreation, MO Conroe Parks & Recreation, TX Hampton Parks, Recreation & Leisure Ser- vices, VA Lubbock Parks & Recreation, TX Fort Wayne Parks & Recreation, IN Providence Parks, RI Thornton Parks, Recreation & Community Programs, CO Hialeah Parks & Recreation, FL Burbank Parks & Recreation, CA

NEXT PRACTICE PARTNERS

147	Indy Parks & Recreation, IN
148	Charleston Recreation, SC
149	Norman Parks & Recreation, OK
150	Columbus Parks & Recreation, GA
151	Chesapeake Parks, Recreation & Tourism, VA
152	Tucson Parks & Recreation, AZ
153	Quincy Recreation, MA
154	Lincoln Parks & Recreation, NE
155	New Orleans Recreation Development Com- mission, LA
156	Corpus Christi Parks & Recreation, TX
157	Greeley Culture, Parks & Recreation, CO
158	League City Parks & Recreation, TX
159	Carrollton Parks & Recreation, TX
160	Phoenix Parks & Recreation, AZ
161	Columbus Recreation & Parks, OH
162	Garland Parks, Recreation & Cultural Arts, TX
163	Irving Parks & Recreation, TX
164	Baltimore Recreation & Parks, MD
165	Little Rock Parks & Recreation, AR
166	Davenport Parks & Recreation, IA
167	Broken Arrow Parks & Recreation, OK
168	Tempe Parks & Recreation, AZ
169	Fremont Parks & Recreation, CA
170	Dearborn Parks & Recreation, MI
171	Dallas Parks & Recreation Department, TX
172	Lewisville Parks & Recreation, TX
173	Orlando Families, Parks & Recreation, FL
174	Rochester Recreation & Human Services, NY
175	Wichita Falls Parks & Recreation, KS
176	Norfolk Parks & Recreation, VA
177	Independence Parks, Recreation & Tourism, MO
178	Miami Parks & Recreation, FL

179	Glendale Community Services & Parks, CA
180	Billings Parks & Recreation, MT
181	Sacramento Youth, Parks & Community En- richment, CA
182	Ventura Parks & Recreation, CA
183	Palm Bay Parks & Recreation, FL
184	Atlanta Parks & Recreation, GA
185	El Paso Parks & Recreation, TX
186	New Bedford Parks, Recreation & Beaches, MA
187	San José Parks, Recreation & Neighborhood Services, CA
188	Manchester Parks & Recreation, NH
189	Tallahassee Parks, Recreation & Neighbor- hood Affairs, FL
190	Tulsa Park & Recreation, OK
191	Knoxville Parks & Recreation, TN
192	Philadelphia Parks & Recreation, PA
193	Long Beach Parks, Recreation & Marine, CA
194	Fort Collins Recreation & Open Space, CO
195	Augusta Parks & Recreation, GA
196	Denver Parks & Recreation, CO
197	Elgin Parks & Recreation, IL
198	Murrieta Parks & Recreation, CA
199	Newport News Parks & Recreation, VA
200	Olathe Parks & Recreation, KS
201	Eugene Recreation, OR
202	Torrance Recreation, CA
203	Evansville Parks & Recreation, IN
204	Richmond Community Services, CA
205	Ann Arbor Parks & Recreation, MI
206	Chicago Park District, IL
207	Sunnyvale Recreation & Community, VA
208	Anaheim Community Services, CA
209	Corona Recreation, CA

210	Miramar Parks & Recreation, FL
211	Hayward Area Recreation & Park District, CA
212	Elizabeth Recreation, NJ
213	Alexandria Recreation, Parks & Cultural Ac- tivities, VA
214	Jacksonville Parks, Recreation & Community Services, FL
215	Stamford Parks & Recreation, CT
216	Davie Parks, Recreation & Cultural Arts, FL
217	Fairfield Parks & Recreation, CA
218	Chandler Parks & Recreation, AZ
219	Lakewood Parks & Recreation, CO
220	Nashville Metro Parks, TN
221	New Orleans Parks & Parkways, LA
222	Renton Parks & Recreation, WA
223	Palmdale Parks & Recreation, CA
224	Jackson Parks & Recreation, MS
225	Amarillo Parks & Recreation, TX
226	South Fulton Parks, Recreation & Cultural Affairs, GA
227	Glendale Parks & Recreation, AZ
228	Bellevue Parks & Community Services, WA
229	Albuquerque Parks & Recreation, NM
230	Visalia Parks & Recreation, CA
231	Los Angeles Recreation & Parks, CA
232	Rancho Cucamonga Community Services, CA
233	Bakersfield Recreation & Parks, CA
234	Coral Springs Parks & Recreation, FL
235	Oklahoma City Parks & Recreation, OK
236	Concord Parks & Recreation, CA
237	Lakewood Parks, Forestry & Open Space, CO
238	Houston Parks & Recreation, TX
239	Gainesville Parks, Recreation & Culture, FL

240 San Diego Parks & Recreation, CA

241	Provo Recreation, UT
242	Paterson Parks & Recreation, NJ
243	Costa Mesa Parks & Community Services, CA
244	Birmingham Park & Recreation, AL
245	Sandy Springs Recreation & Parks, GA
246	Provo Parks, UT
247	Providence Recreation, RI
248	Stockton Community Services, CA
249	Fort Worth Parks & Recreation, TX
250	Oakland Parks, Recreation & Youth Develop- ment, CA
251	Newark Recreation, Cultural Affairs & Senior Services, NJ
252	Montgomery Parks & Recreation & Special Events, AL
253	Salem Recreation Services, OR
254	Columbia Parks & Recreation, SC
255	Henderson Parks & Recreation, NV
256	Beaumont Recreation, TX
257	Pasadena Parks, Recreation & Community Services, CA
258	New Haven Youth & Recreation, CT
259	St. George Parks, Trails & Cemetery, UT
260	Allentown Parks & Recreation, PA
261	Arvada Parks, Trails and Open Space, CO
262	Garden Grove Community Services, CA
263	West Palm Beach Parks & Recreation, FL
264	West Valley City Parks & Recreation, UT
265	Ontario Parks & Recreation, CA
266	Mesquite Parks & Recreation, TX
267	Miami Gardens Parks & Recreation, FL



www.BeNextPractice.com 57

# > APPENDIX 2 – FACEBOOK RANKINGS

Note: This is the complete list of Facebook Rankings for all 258 cities with a dedicated account.



1	Chattanooga Parks & Outdoors, TN
2	Hillsboro Parks & Recreation, OR
3	Cleveland Metroparks, OH
4	Tyler Parks and Recreation, TX
5	Round Rock Parks & Recreation, TX
6	High Point Parks & Recreation, NC
7	New Braunfels Parks & Recreation, TX
8	Spokane Parks & Recreation, WA
9	Detroit Parks & Recreation, MI
10	Roseville Parks, Recreation & Libraries, CA
11	Cincinnati Parks, OH
12	Pueblo Parks & Recreation, CO
13	Boise Parks & Recreation, ID
14	Everett Parks & Community Services, WA
15	Lee's Summit Parks & Recreation, MO
16	Brownsville Parks & Recreation, TX
17	Grand Rapids Parks & Recreation, MI
18	Fort Lauderdale Parks & Recreation, FL
19	Syracuse Parks & Recreation, NY
20	Pompano Beach Parks & Recreation, FL
21	Peoria Park District, IL
22	Milwaukee Recreation, WI
23	Goodyear Parks & Recreation, AZ
24	Allen Parks & Recreation, TX
25	Waco Parks & Recreation, WA
26	Pearland Parks & Recreation, TX
27	Overland Park Parks & Recreation, KS
28	Mobile Parks & Recreation, AL
29	Fargo Park District, ND

30	St. Paul Parks & Recreation, MN
31	Pittsburgh Citiparks, PA
32	Bend Park & Recreation District, OR
33	Surprise Parks & Recreation, AZ
34	Warren Parks & Recreation, MI
35	Greensboro Parks & Recreation, NC
36	Denton Parks & Recreation, TX
37	Westminster Parks, Recreation & Libraries, CO
38	Pasadena Parks & Recreation, TX
39	Lexington Parks & Recreation, KY
40	Vacaville Parks & Recreation, CA
41	Clearwater Parks & Recreation, FL
42	Springfield Park District, IL
43	Lakeland Parks, Recreation, & Cultural Arts, FL
44	Sioux Falls Parks & Recreation, SD
45	McAllen Parks & Recreation, TX
46	Rio Rancho Parks, Recreation & Community Services, CA
47	Boston Parks & Recreation, MA
48	Grand Prairie Parks, Arts & Recreation, TX
49	Cedar Rapids Parks & Recreation, IA
50	Shreveport Public Assembly & Recreation, LA
51	North Charleston Parks & Recreation, SC
52	Des Moines Parks & Recreation, IA
53	McKinney Parks & Recreation, TX
54	South Bend Venues Parks & Arts, IN
55	Kent Parks, Recreation & Community Ser- vices, WA

56	Clarksville Parks & Recreation, TN
57	Santa Maria Recreation & Parks, CA
58	Sterling Heights Parks & Recreation, MI
59	Murfreesboro Parks & Recreation, TN
60	Fishers Parks & Recreation, IN
61	Jurupa Area Recreation & Park District, CA
62	Oxnard Recreation & Community Services, CA
63	Las Cruces Parks & Recreation, NM
64	Laredo Parks & Recreation, TX
65	Rockford Park District, IL
66	San Antonio Parks & Recreation, TX
67	Rochester Park & Recreation, MN
68	Thousand Oaks-Conejo Recreation & Park District, CA
69	Joliet Park District, IL
70	Akron Recreation & Parks, OH
71	Abilene Parks & Recreation, TX
72	Meridian Parks & Recreation, ID
73	Minneapolis Park and Recreation Board, MN
74	Omaha Parks, Recreation & Public Property, NE
75	Wilmington Parks & Recreation, DE
76	Hesperia Recreation & Park District, CA
77	Santa Rosa Recreation & Parks, CA
78	Green Bay Parks, Recreation & Forestry, WI
79	Winston-Salem Recreation & Parks, NC
80	Anchorage Parks & Recreation, AK
81	Wichita Park & Recreation, KS
82	Temecula Community Services, CA
83	Conroe Parks & Recreation, TX
84	Lansing Parks & Recreation, MI
85	Frisco Parks & Recreation, TX
86	Providence Parks, RI
87	St. Petersburg Parks & Recreation, FL

NEXT PRACTICE PARTNERS

88	Hampton Parks, Recreation & Leisure Ser- vices, VA
89	Lubbock Parks & Recreation, TX
90	Memphis Parks, TN
91	Naperville Park District, IL
92	Nampa Parks & Recreation, ID
93	Durham Parks & Recreation, NC
94	Columbus Parks & Recreation, GA
95	Columbia Parks & Recreation, MO
96	Virginia Beach Parks & Recreation, VA
97	Louisville Parks & Recreation, KY
98	Quincy Recreation, MA
99	Colorado Springs Parks, Recreation & Cultur- al Services, CO
100	Seattle Parks & Recreation, WA
101	Modesto Parks, Recreation, & Neighbor- hoods, CA
102	Corpus Christi Parks & Recreation, TX
103	Norman Parks & Recreation, OK
104	Tucson Parks & Recreation, AZ
105	Lincoln Parks & Recreation, NE
106	Carmel Clay Parks & Recreation, IN
107	League City Parks & Recreation, TX
108	Cape Coral Parks & Recreation, FL
109	Carrollton Parks & Recreation, TX
110	Kansas City Parks & Recreation, MO
111	Irving Parks & Recreation, TX
112	Oceanside Parks & Recreation, CA
113	Davenport Parks & Recreation, IA
114	Broken Arrow Parks & Recreation, OK
115	Chesapeake Parks, Recreation & Tourism, VA
116	Elk Grove-Cosumnes Community Services District, CA
117	Cincinnati Recreation Commission, OH
118	Plano Parks & Recreation, TX
119	Garland Parks, Recreation & Cultural Arts, TX

www.BeNextPractice.com 59

120	Fresno PARCS, CA
121	Sugar Land Parks & Recreation, TX
122	Little Rock Parks & Recreation, AR
123	Buckeye Parks & Recreation, AZ
124	Albany Parks & Recreation, NY
125	Fort Wayne Parks & Recreation, IN
126	Richardson Parks & Recreation, TX
127	Wichita Falls Parks & Recreation, KS
128	Tampa Parks & Recreation, FL
129	Eugene Parks & Open Space, OR
130	Independence Parks, Recreation & Tourism, MO
131	Boulder Parks & Recreation, CO
132	Arlington Parks & Recreation, TX
133	San Francisco Recreation & Parks, CA
134	Ventura Parks & Recreation, CA
135	Richmond Parks, Recreation & Community Services, VA
136	Palm Bay Parks & Recreation, FL
137	Santa Ana Parks & Recreation, CA
138	Rochester Recreation & Human Services, NY
139	Gilbert Parks & Recreation, AZ
140	Scottsdale Parks & Recreation, AZ
141	Greater Vallejo Recreation District, CA
142	New Bedford Parks, Recreation & Beaches, MA
143	Daly City Recreation, CA
144	Portland Parks & Recreation, OR
145	Santa Clara Parks & Recreation, CA
146	Madison Parks, WI
147	Thornton Parks, Recreation & Community Programs, CO
148	Manchester Parks & Recreation, NH
149	Tallahassee Parks, Recreation & Neighbor- hood Affairs, FL

150	Aurora Parks, Recreation & Open Space, CO
151	Lewisville Parks & Recreation, TX
152	Billings Parks & Recreation, MT
153	Augusta Parks & Recreation, GA
154	Dearborn Parks & Recreation, MI
155	Tulsa Park & Recreation, OK
156	Mesa Parks & Recreation, AZ
157	Austin Parks & Recreation, TX
158	Norfolk Parks & Recreation, VA
159	Fort Collins Recreation & Open Space, CO
160	Olathe Parks & Recreation, KS
161	Elgin Parks & Recreation, IL
162	Antioch Recreation Department, KS
163	El Paso Parks & Recreation, TX
164	San Mateo Parks & Recreation, CA
165	Knoxville Parks and Recreation, TX
166	Riverside Parks, Recreation & Community Services, CA
167	Columbus Recreation and Parks, OH
168	Raleigh Parks, Recreation & Cultural Re- sources, NC
169	Evansville Parks & Recreation, IN
170	Vancouver Parks, Recreation & Cultural Services, WA
171	Indy Parks & Recreation, IN
172	Alexandria Recreation, Parks & Cultural Ac- tivities, VA
173	Dallas Parks & Recreation Department, TX
174	Charleston Recreation, SC
175	Davie Parks, Recreation & Cultural Arts, FL
176	Fullerton Parks & Recreation, CA
177	Phoenix Parks & Recreation, AZ
178	Fairfield Parks & Recreation, CA
179	San Bernardino Parks, Recreation & Commu- nity Services, CA

180	Rialto Parks, Recreation & Community Ser- vices, CA
181	Jacksonville Parks, Recreation & Community Services, FL
182	Newport News Parks & Recreation, VA
183	Greeley Culture, Parks & Recreation, CO
184	Renton Parks & Recreation, WA
185	Palmdale Parks & Recreation, CA
186	Tempe Parks & Recreation, AZ
187	Jackson Parks & Recreation, MS
188	Nashville Metro Parks, TN
189	Atlanta Parks & Recreation, GA
190	Burbank Parks & Recreation, CA
191	Fremont Parks & Recreation, CA
192	Amarillo Parks & Recreation, TX
193	Baltimore Recreation & Parks, MD
194	Stamford Parks & Recreation, CT
195	Chicago Park District, IL
196	Orlando Families, Parks & Recreation, FL
197	Visalia Parks & Recreation, CA
198	Bellevue Parks & Community Services, WA
199	Philadelphia Parks & Recreation, PA
200	New Orleans Recreation Development Com- mission, LA
201	Rancho Cucamonga Community Services, CA
202	Bakersfield Recreation & Parks, CA
203	Coral Springs Parks & Recreation, FL
204	Concord Parks & Recreation, CA
205	New York City Parks & Recreation, NY
206	Lakewood Parks & Recreation, CO
207	Sacramento Youth, Parks & Community En- richment, CA
208	Richmond Community Services, CA
209	Gainesville Parks, Recreation & Culture, FL
210	Oklahoma City Parks & Recreation, OK

NEXT PRACTICE PARTNERS

211	Long Beach Parks, Recreation & Marine, CA
212	Orange Community Services, CA
213	Sunnyvale Recreation & Community, CA
214	Glendale Community Services & Parks, CA
215	Chula Vista Parks & Recreation, CA
216	Miami Parks & Recreation, FL
217	South Fulton Parks, Recreation & Cultural Affairs, GA
218	Provo Recreation, UT
219	Washington DC Parks & Recreation, DC
220	Paterson Parks & Recreation, NJ
221	Costa Mesa Parks & Community Services, CA
222	Elizabeth Recreation, NJ
223	San José Parks, Recreation & Neighborhood Services, CA
224	Denver Parks & Recreation, CO
225	Glendale Parks & Recreation, AZ
226	Albuquerque Parks & Recreation, NM
227	Sandy Springs Recreation & Parks, CA
228	Provo Parks, UT
229	Providence Recreation, RI
230	Torrance Recreation, CA
231	Eugene Recreation, OR
232	Hayward Area Recreation & Park District, CA
233	Stockton Community Services, CA
234	Anaheim Community Services, CA
235	Corona Recreation, CA
236	Houston Parks & Recreation, TX
237	Fort Worth Parks & Recreation, TX
238	Downey Parks & Recreation, CA
239	Newark Recreation, Cultural Affairs & Senior Services, NJ
240	Chandler Parks & Recreation, AZ
241	Birmingham Park & Recreation, AL

242	Hialeah Parks & Recreation, FL
243	Los Angeles Recreation & Parks, CA
244	Oakland Parks, Recreation & Youth Develop- ment, CA
245	Salem Recreation Services, OR
246	Miramar Parks & Recreation, FL
247	Henderson Parks & Recreation, NV
248	Beaumont Recreation, CA
249	San Diego Parks & Recreation, CA
250	Ann Arbor Parks & Recreation, MI
251	Pasadena Parks, Recreation & Community Services, CA
252	Columbia Parks & Recreation, SC
253	Garden Grove Community Services, CA
254	New Haven Youth & Recreation, CT
255	St. George Parks, Trails & Cemetery, UT
256	Montgomery Parks & Recreation & Special Events, AL
257	West Palm Beach Parks & Recreation, FL
258	West Valley City Parks & Recreation, UT

Note: This is the complete list of Instagram Rankings for all 212 cities with a dedicated account.

1	Cleveland Metroparks, OH
2	Cincinnati Parks, OH
3	Boise Parks & Recreation, ID
4	Temecula Community Services, CA
5	Detroit Parks & Recreation, MI
6	Chattanooga Parks & Outdoors, TN
7	Rialto Parks, Recreation & Community Ser- vices, CA
8	Pomona Community Services, CA
9	Hillsboro Parks & Recreation, OR
10	Roseville Parks, Recreation & Libraries, CA
11	Jurupa Area Recreation & Park District, CA
12	Grand Rapids Parks & Recreation, MI
13	McAllen Parks & Recreation, TX
14	Minneapolis Park and Recreation Board, MN
15	Santa Maria Recreation & Parks, CA
15 16	Santa Maria Recreation & Parks, CA San Bernardino Parks, Recreation & Commu- nity Services, CA
	San Bernardino Parks, Recreation & Commu-
16	San Bernardino Parks, Recreation & Commu- nity Services, CA
16 17	San Bernardino Parks, Recreation & Commu- nity Services, CA Goodyear Parks & Recreation, AZ
16 17 18	San Bernardino Parks, Recreation & Commu- nity Services, CA Goodyear Parks & Recreation, AZ New Braunfels Parks & Recreation, TX Riverside Parks, Recreation & Community
16 17 18 19	San Bernardino Parks, Recreation & Commu- nity Services, CA Goodyear Parks & Recreation, AZ New Braunfels Parks & Recreation, TX Riverside Parks, Recreation & Community Services, CA
16 17 18 19 20	San Bernardino Parks, Recreation & Commu- nity Services, CA Goodyear Parks & Recreation, AZ New Braunfels Parks & Recreation, TX Riverside Parks, Recreation & Community Services, CA Fullerton Parks & Recreation, CA Elk Grove-Cosumnes Community Services
16 17 18 19 20 21	San Bernardino Parks, Recreation & Commu- nity Services, CA Goodyear Parks & Recreation, AZ New Braunfels Parks & Recreation, TX Riverside Parks, Recreation & Community Services, CA Fullerton Parks & Recreation, CA Elk Grove-Cosumnes Community Services District, CA Oxnard Recreation & Community Services,
16 17 18 19 20 21 22	San Bernardino Parks, Recreation & Commu- nity Services, CA Goodyear Parks & Recreation, AZ New Braunfels Parks & Recreation, TX Riverside Parks, Recreation & Community Services, CA Fullerton Parks & Recreation, CA Elk Grove-Cosumnes Community Services District, CA Oxnard Recreation & Community Services, CA
16 17 18 19 20 21 22 22 23	San Bernardino Parks, Recreation & Commu- nity Services, CA Goodyear Parks & Recreation, AZ New Braunfels Parks & Recreation, TX Riverside Parks, Recreation & Community Services, CA Fullerton Parks & Recreation, CA Elk Grove-Cosumnes Community Services District, CA Oxnard Recreation & Community Services, CA





27	Fishers Parks & Recreation, IN
28	Boulder Parks & Recreation, CO
29	Carmel Clay Parks & Recreation, IN
30	Scottsdale Parks & Recreation, AZ
31	Brownsville Parks & Recreation, TX
32	Spokane Parks & Recreation, WA
33	Oceanside Parks & Recreation, CA
34	San Francisco Recreation & Parks, CA
35	Downey Parks & Recreation, CA
36	Gilbert Parks & Recreation, AZ
37	Lexington Parks & Recreation, KY
38	Vancouver Parks, Recreation & Cultural Services, WA
39	Raleigh Parks, Recreation & Cultural Re- sources, NC
40	Seattle Parks & Recreation, WA
41	Vacaville Parks & Recreation, CA
42	Daly City Recreation, CA
43	New York City Parks & Recreation, NY
44	Arlington Parks & Recreation, TX
45	Washington DC Parks & Recreation, DC
46	Bend Park & Recreation District, OR
47	Eugene Parks & Open Space, OR
48	Greater Vallejo Recreation District, CA
49	Chula Vista Parks & Recreation, CA
50	San Mateo Parks & Recreation, CA
51	Orange Community Services, CA
52	Waco Parks & Recreation, TX
53	Hialeah Parks & Recreation, FL
54	Frisco Parks & Recreation, TX



55	Plano Parks & Recreation, TX
56	Pasadena Parks & Recreation, TX
57	Santa Clara Parks & Recreation, CA
58	Pompano Beach Parks & Recreation, FL
59	Madison Parks, WI
60	Pittsburgh Citiparks, PA
61	Winston-Salem Recreation & Parks, NC
62	Buckeye Parks & Recreation, AZ
63	Mobile Parks & Recreation, AL
64	High Point Parks & Recreation, NC
65	Lakeland Parks, Recreation, and Cultural Arts, FL
66	Modesto Parks, Recreation & Neighbor- hoods, CA
67	Durham Parks & Recreation, NC
68	San Antonio Parks & Recreation, TX
69	Anchorage Parks & Recreation, AK
70	Burbank Parks & Recreation, CA
71	Kansas City Parks & Recreation, MO
72	Fort Lauderdale Parks & Recreation, FL
73	New Orleans Recreation Development Com- mission, LA
74	Lee's Summit Parks & Recreation, MO
75	Antioch Recreation Department, KS
76	Fresno PARCS, CA
77	Mesa Parks, Recreation & Community Facili- ties, AZ
78	Charleston Recreation, SC
79	Denton Parks & Recreation, TX
80	Aurora Parks, Recreation & Open Space, CO
81	Grand Prairie Parks, Arts & Recreation, TX
82	Clarksville Parks & Recreation, TN
83	Portland Parks & Recreation, OR
84	Austin Parks & Recreation, TX
85	Rio Rancho Parks, Recreation & Community Services, NM

86	Indy Parks & Recreation, IN
87	Des Moines Parks & Recreation, IA
88	Santa Rosa Recreation & Parks, CA
89	Murfreesboro Parks & Recreation, TN
90	Sioux Falls Parks & Recreation, SD
91	Greeley Culture, Parks & Recreation, CO
92	Colorado Springs Parks, Recreation & Cultur- al Services, CO
93	Peoria Park District, IL
94	Fremont Parks & Recreation, CA
95	Tampa Parks & Recreation, FL
96	Rockford Park District, IL
97	Glendale Community Services & Parks, CA
98	Baltimore Recreation & Parks, MD
99	Tempe Parks & Recreation, AZ
100	Boston Parks & Recreation, MA
101	Thornton Parks, Recreation & Community Programs, CO
102	Richmond Parks, Recreation & Community Services, VA
103	Miami Parks & Recreation, FL
104	Sacramento Youth, Parks & Community En- richment, CA
105	Murrieta Parks & Recreation, CA
106	Orlando Families, Parks & Recreation, FL
107	Springfield Park District, IL
108	Phoenix Parks & Recreation, AZ
109	Greensboro Parks & Recreation, NC
110	San José Parks, Recreation & Neighborhood Services, CA
111	St. Petersburg Parks & Recreation, FL
112	South Bend Venues Parks & Arts, IN
113	Albany Parks & Recreation, NY
114	Green Bay Parks, Recreation & Forestry, WI
115	Columbus Recreation and Parks, OH
116	Cape Coral Parks & Recreation, FL

117	Memphis Parks, TN
118	Syracuse Parks & Recreation, NY
119	Denver Parks & Recreation, CO
120	Dallas Parks & Recreation Department, TX
121	Eugene Recreation, OR
122	Miramar Parks & Recreation, FL
123	Kent Parks, Recreation & Community Ser- vices, WA
124	Long Beach Parks, Recreation & Marine, CA
125	Overland Park Parks & Recreation, KS
126	Torrance Recreation, CA
127	Corona Recreation, CA
128	Anaheim Community Services, CA
129	St. Paul Parks & Recreation, MN
130	Shreveport Public Assembly & Recreation, LA
131	Richardson Parks & Recreation, TX
132	Nampa Parks & Recreation, ID
133	Louisville Parks & Recreation, KY
134	Fort Wayne Parks & Recreation, IN
135	Ann Arbor Parks & Recreation, MI
136	Hayward Area Recreation & Park District, CA
137	North Charleston Parks & Recreation, SC
138	Dearborn Parks & Recreation, MI
139	Sterling Heights Parks & Recreation, MI
140	Chandler Parks & Recreation, AZ
141	Pearland Parks & Recreation, TX
142	Sugar Land Parks & Recreation, TX
143	Lansing Parks & Recreation, MI
144	Richmond Community Services, CA
145	Sunnyvale Recreation & Community, CA
146	Elizabeth Recreation, NJ
147	Cincinnati Recreation Commission, OH
148	New Orleans Parks & Parkways, LA
149	Fargo Park District, ND
150	Philadelphia Parks & Recreation, PA

NEXT PRACTICE PARTNERS

151	Norfolk Parks & Recreation, VA
152	Virginia Beach Parks & Recreation, VA
153	Atlanta Parks & Recreation, GA
154	Milwaukee Recreation, WI
155	Lewisville Parks & Recreation, TX
156	Wichita Park & Recreation, KS
157	Naperville Park District, IL
158	Warren Parks & Recreation, MI
159	Joliet Park District, IL
160	Omaha Parks, Recreation & Public Property, NE
161	El Paso Parks & Recreation, TX
162	Newport News Parks & Recreation, VA
163	Chesapeake Parks, Recreation & Tourism, VA
164	Las Cruces Parks & Recreation, NM
165	Glendale Parks & Recreation, AZ
166	Lakewood Parks, Forestry & Open Space, CO
167	Columbia Parks & Recreation, MO
168	Los Angeles Recreation & Parks, CA
169	Abilene Parks & Recreation, TX
170	South Fulton Parks, Recreation & Cultural Affairs, GA
171	Billings Parks & Recreation, MT
172	Lakewood Recreation, CO
173	San Diego Parks & Recreation, CA
174	Rochester Recreation & Human Services, NY
175	Chicago Park District, IL
176	Norman Parks & Recreation, OK
177	Stamford Parks & Recreation, CT
178	Albuquerque Parks & Recreation, NM
179	Akron Recreation & Parks, OH
180	Knoxville Parks & Recreation, TX
181	Lubbock Parks & Recreation, TX
182	Birmingham Park & Recreation, AL
183	Houston Parks & Recreation, TX



184	Garland Parks, Recreation & Cultural Arts, TX
185	Little Rock Parks & Recreation, AR
186	Hampton Parks, Recreation & Leisure Ser- vices, VA
187	Tulsa Park & Recreation, OK
188	Evansville Parks & Recreation, IN
189	Montgomery Parks & Recreation & Special Events, AL
190	Oklahoma City Parks & Recreation, OK
191	Elgin Parks & Recreation, IL
192	Oakland Parks, Recreation & Youth Develop- ment, CA
193	Amarillo Parks & Recreation, TX
194	Conroe Parks & Recreation, TX
195	Wilmington Parks & Recreation, DE
196	New Bedford Parks, Recreation & Beaches, MA
197	Newark Recreation, Cultural Affairs & Senior Services, NJ
198	St. George Parks, Trails & Cemetery, UT
199	Pasadena Parks, Recreation & Community Services, CA
200	Davenport Parks & Recreation, IA
201	Allentown Parks & Recreation, PA
202	New Haven Youth & Recreation, CT
203	Provo Parks, UT
204	Arvada Parks, Trails and Open Space, CO
205	Broken Arrow Parks & Recreation, OK
206	Coral Springs Parks & Recreation, FL
207	Columbia Parks & Recreation, SC
208	Lincoln Parks & Recreation, NE
209	Augusta Parks & Recreation, GA
210	Quincy Recreation, MA
211	Allen Parks & Recreation, TX
212	Salem Recreation Services, OR

# APPENDIX 4 – X (TWITTER) RANKINGS

Note: This is the complete list of X (Twitter) Rankings for all 143 cities with a dedicated X (Twitter) account.

1	Cleveland Metroparks, OH
2	Pittsburgh Citiparks, PA
3	Washington DC Parks & Recreation, DC
4	Seattle Parks & Recreation, WA
5	Cincinnati Parks, OH
6	San Francisco Recreation & Parks, CA
7	New York City Parks & Recreation, NY
8	Boston Parks & Recreation, MA
9	Durham Parks & Recreation, NC
10	Spokane Parks & Recreation, WA
11	Raleigh Parks, Recreation & Cultural Re- sources, NC
12	St. Paul Parks & Recreation, MN
13	Atlanta Parks & Recreation, GA
14	Ann Arbor Parks & Recreation, MI
15	Richmond Parks, Recreation & Community Services, VA
16	Des Moines Parks & Recreation, IA
17	Portland Parks & Recreation, OR
18	Lansing Parks & Recreation, MI
19	San Antonio Parks & Recreation, TX
20	Philadelphia Parks & Recreation, PA
21	Austin Parks & Recreation, TX
22	Boise Parks & Recreation, ID
23	Louisville Parks & Recreation, KY
24	Tampa Parks & Recreation, FL
25	Miami Parks & Recreation, FL
26	St. Petersburg Parks & Recreation, FL
27	Bend Park & Recreation District, OR
28	Kansas City Parks & Recreation, MO
29	Phoenix Parks & Recreation, AZ





30	Madison Parks, WI
31	Indy Parks & Recreation, IN
32	Lexington Parks & Recreation, KY
33	Omaha Parks, Recreation & Public Property, NE
34	Rockford Park District, IL
35	Tucson Parks & Recreation, AZ
36	Lincoln Parks & Recreation, NE
37	Columbus Recreation & Parks, OH
38	Santa Ana Parks & Recreation, CA
39	Chicago Park District, IL
40	Peoria Park District, IL
41	Fort Collins Recreation & Open Space, CO
42	Frisco Parks & Recreation, TX
43	Baltimore Recreation & Parks, MD
44	Memphis Parks, TN
45	Fort Wayne Parks & Recreation, IN
46	Plano Parks & Recreation, TX
47	Dallas Parks & Recreation Department, TX
48	New Orleans Recreation Development Com- mission, LA
49	Jacksonville Parks, Recreation & Community Services, FL
50	Minneapolis Park and Recreation Board, MN
51	Knoxville Parks & Recreation, TN
52	Fort Lauderdale Parks & Recreation, FL
53	Denton Parks & Recreation, TX
54	Carmel Clay Parks & Recreation, IN
55	Jurupa Area Recreation & Park District, CA



56	Carrollton Parks & Recreation, TX	
57	Houston Parks & Recreation, TX	
58	Round Rock Parks & Recreation, TX	
59	Green Bay Parks, Recreation & Forestry, WI	
60	Orlando Families, Parks & Recreation, FL	
61	Grand Prairie Parks, Arts & Recreation, TX	
62	Arlington Parks & Recreation, TX	
63	Brownsville Parks & Recreation, TX	
64	Denver Parks & Recreation, CO	
65	San José Parks, Recreation & Neighbor- hood Services, CA	
66	Boulder Parks & Recreation, CO	
67	Greater Vallejo Recreation District, CA	
68	Chattanooga Parks & Outdoors, TN	
69	Elk Grove-Cosumnes Community Ser- vices District, CA	
70	Cape Coral Parks & Recreation, FL	
71	Long Beach Parks, Recreation & Marine, CA	
72	Roseville Parks, Recreation & Libraries, CA	
73	Wichita Park & Recreation, KS	
74	Columbia Parks & Recreation, SC	
75	Anchorage Parks & Recreation, AK	
76	Virginia Beach Parks & Recreation, VA	
77	Nashville Metro Parks, TN	
78	Bellevue Parks & Community Services, WA	
79	Albuquerque Parks & Recreation, NM	
80	McAllen Parks & Recreation, TX	
81	Mesa Parks & Recreation, AZ	
82	Greensboro Parks & Recreation, NC	
83	Oxnard Recreation & Community Ser- vices, CA	

84	Los Angeles Recreation & Parks, CA
85	Billings Parks & Recreation, MT
86	Colorado Springs Parks, Recreation & Cultural Services, CO
87	Cincinnati Recreation Commission, OH
88	Naperville Park District, IL
89	Oklahoma City Parks & Recreation, OK
90	Lewisville Parks & Recreation, TX
91	Detroit Parks & Recreation, MI
92	Greeley Culture, Parks & Recreation, CO
93	Manchester Parks & Recreation, NH
94	Rochester Recreation & Human Services, NY
95	Clarksville Parks & Recreation, TN
96	Abilene Parks & Recreation, TX
97	Joliet Park District, IL
98	Riverside Parks, Recreation & Communi- ty Services, CA
99	Fishers Parks & Recreation, IN
100	Sioux Falls Parks & Recreation, SD
101	Hillsboro Parks & Recreation, OR
102	Fargo Park District, ND
103	Dearborn Parks & Recreation, MI
104	Pearland Parks & Recreation, TX
105	New Braunfels Parks & Recreation, TX
106	South Bend Venues Parks & Arts, IN
107	Sugar Land Parks & Recreation, TX
108	Eugene Recreation, OR
109	Glendale Community Services & Parks, CA
110	Evansville Parks & Recreation, IN
111	Elgin Parks & Recreation, IL
112	Provo Recreation, UT
113	Little Rock Parks & Recreation, AR

114	El Paso Parks & Recreation, TX
115	Chandler Parks & Recreation, AZ
116	New Haven Youth & Recreation, CT
117	Oakland Parks, Recreation & Youth De- velopment, CA
118	Rio Rancho Parks, Recreation & Commu- nity Services, NM
119	Sandy Springs Recreation & Parks, CA
120	Oceanside Parks & Recreation, CA
121	Grand Rapids Parks & Recreation, MI
122	Montgomery Parks & Recreation & Spe- cial Events, AL
123	High Point Parks & Recreation, NC
124	Milwaukee Recreation, WI
125	Kent Parks, Recreation & Community Services, WA
126	Thornton Parks, Recreation & Communi- ty Programs, CO
127	Provo Parks, UT
128	Buckeye Parks & Recreation, AZ
129	Lakeland Parks, Recreation, and Cultural Arts, FL
130	Tulsa Park & Recreation, OK
131	Fort Worth Parks & Recreation, TX
132	Augusta Parks & Recreation, GA
133	Akron Recreation & Parks, OH
134	Mobile Parks & Recreation, AL
135	Glendale Parks & Recreation, AZ
136	New Bedford Parks, Recreation & Beach- es, MA
137	Sacramento Youth, Parks & Community Enrichment, CA
138	Miramar Parks & Recreation, FL
139	Aurora Parks, Recreation & Open Space, CO



140	Columbus Parks & Recreation, GA
141	South Fulton Parks, Recreation & Cultur- al Affairs, GA
142	Tempe Parks & Recreation, TX
143	Birmingham Park & Recreation, AL



# APPENDIX 5 – YOUTUBE RANKINGS

**Note:** This is the complete list of YouTube Rankings for all 116 cities with YouTube included in this report.



1	Fargo Parks, ND
2	Tucson Parks & Recreation, AZ
3	Austin Parks & Recreation, TX
4	Washington DC Parks & Recreation, D.C.
5	Columbus Recreation and Parks, OH
6	Daly City Recreation, CA
7	Cincinnati Parks, OH
8	Dearborn Parks & Recreation, MI
9	Cleveland Metroparks, OH
10	Naperville Park District, IL
11	Elgin Parks & Recreation, IL
12	Thousand Oaks-Conejo Recreation & Park District, CA
13	Durham Parks & Recreation, NC
14	Fishers Parks & Recreation, IN
15	Columbus Parks & Recreation, GA
16	Philadelphia Parks & Recreation, PA
17	Chandler Parks & Recreation, AZ
18	Virginia Beach Parks & Recreation, VA
19	Lee's Summit Parks & Recreation, MO
20	Waco Parks & Recreation, TX
21	Billings Parks & Recreation, MT
22	San Antonio Parks & Recreation, TX
23	Los Angeles Recreation & Parks, CA
24	Indy Parks & Recreation, IN
25	Newport News Parks & Recreation, VA
26	Rockford Park District, IL
27	Des Moines Parks & Recreation, IA
28	Carmel Clay Parks & Recreation, IN
29	Pasadena Parks, Recreation & Community Services, CA

30	Fullerton Parks & Recreation, CA
31	Elk Grove- Cosumnes Community Services District, CA
32	Denver Parks & Recreation, CO
33	Grand Prairie Parks, Arts & Recreation, TX
34	Miami Gardens Parks & Recreation, FL
35	Hillsboro Parks & Recreation, OR
36	Arlington Parks & Recreation, TX
37	Raleigh Parks, Recreation & Cultural Re- sources, NC
38	San Francisco Recreation & Parks, CA
39	Portland Parks & Recreation, OR
40	Chesapeake Parks, Recreation & Tourism, VA
41	Milwaukee Recreation, WI
42	Fort Lauderdale Parks & Recreation, FL
43	New Orleans Recreation Development Com- mission, LA
44	Bend Park & Recreation District, OR
45	Chicago Park District, IL
46	Minneapolis Park and Recreation Board, MN
47	Boulder Parks & Recreation, CO
48	Kansas City Parks & Recreation, MO
49	Thornton Parks, Recreation & Community Programs, CO
50	Peoria Park District, IL
51	South Bend Venues Parks & Arts, IN
52	Oxnard Recreation & Community Services, CA
53	Jacksonville Parks, Recreation & Community Services, FL
54	Clarksville Parks & Recreation, TN
55	New York City Parks & Recreation, NY

56	Spokane Parks & Recreation, WA
57	Fort Wayne Parks & Recreation, IN
58	Garland Parks, Recreation & Cultural Arts, TX
59	Knoxville Parks & Recreation, TN
60	Baltimore Recreation & Parks, MD
61	St. Petersburg Parks & Recreation, FL
62	Albany Parks & Recreation, NY
63	Santa Rosa Recreation & Parks, CA
64	Downey Parks & Recreation, CA
65	Sunnyvale Recreation & Community, CA
66	Madison Parks, WI
67	Dallas Parks & Recreation Department, TX
68	Long Beach Parks, Recreation & Marine, CA
69	Miami Parks & Recreation, FL
70	Greater Vallejo Recreation District, CA
71	Lansing Parks & Recreation, MI
72	Eugene Parks & Open Space, OR
73	Chattanooga Parks & Outdoors, TN
74	Louisville Parks & Recreation, KY
75	Allentown Parks & Recreation, PA
76	Charleston Recreation, SC
77	Hayward Area Recreation & Park District, CA
78	Nampa Parks & Recreation, ID
79	Pittsburgh Citiparks, PA
80	Anchorage Parks & Recreation, AK
81	Lubbock Parks & Recreation, TX
82	San José Parks, Recreation & Neighbor- hood Services, CA
83	Houston Parks & Recreation, TX
84	San Bernardino Parks, Recreation & Community Services, CA
85	Evansville Parks & Recreation, IN

NEXT PRACTICE PARTNERS

86	Concord Recreation, CA
87	Chula Vista Parks & Recreation, CA
88	Oakland Parks, Recreation & Youth De- velopment, CA
89	Lincoln Parks & Recreation, NE
90	Mesquite Parks & Recreation, TX
91	Cape Coral Parks & Recreation, FL
92	Phoenix Parks & Recreation, AZ
93	Nashville Metro Parks, TN
94	Frisco Parks & Recreation, TX
95	Little Rock Parks & Recreation, AR
96	Richmond Parks, Recreation & Communi- ty Services, VA
97	Burbank Parks & Recreation, CA
98	Mobile Parks & Recreation, AL
99	Springfield Park District, IL
100	Augusta Parks & Recreation, GA
101	Oceanside Parks & Recreation, CA
102	Torrance Recreation, CA
103	Boise Parks & Recreation, ID
104	Detroit Parks & Recreation, MI
105	Albuquerque Parks & Recreation, NM
106	Wilmington Parks & Recreation, NC
107	Conroe Parks & Recreation, TX
108	Cincinnati Recreation Commission, OH
109	Syracuse Parks & Recreation, NY
110	El Paso Parks & Recreation, TX
111	Providence Parks, RI
112	Amarillo Parks & Recreation, TX
113	San Mateo Parks & Recreation, CA
114	Seattle Parks & Recreation, WA
115	Fairfield Parks & Recreation, CA
116	Rochester Recreation & Human Services, NY

# SOCIAL MEDIA ENGAGEMENT NATIONAL RANKINGS 2023

# **NEXT PRACTICE PARTNERS**

be different